January-December 1996 Volume 5, Issues 1-50

A Weekly FAX from the Center for Substance Abuse Research

University of Maryland, College Park

## CESAR FAX Annual Volume

Volume 5 1996

CESAR
Center for Substance Abuse Research
University of Maryland
4321 Hartwick Road, Suite 501
College Park, MD 20740
301-405-9770 (phone)
301-403-8342 (fax)
cesar@cesar.umd.edu
www.cesar.umd.edu

#### ACKNOWLEDGMENTS

CESAR is pleased to provide this 1996 Annual Volume of the CESAR FAX. To assist you in using this volume, the Table of Contents groups the 1996 faxes by subject area as well as by issue title.

Since the first transmission to 150 recipients on February 17, 1992, the CESAR FAX has grown to over 2,600 recipients worldwide. In order to distribute the fax more efficiently to the continually growing number of recipients, CESAR applied for (and received in November 1996) a grant from the Abell Foundation to purchase equipment that enables us to disseminate the fax directly from our office. CESAR is grateful to the Abell Foundation for its support.

The CESAR FAX is maintained by Wanda Lauer, with the assistance of CESAR's editor, Jean Shirhall. Other CESAR staff provide valuable assistance in the selection of CESAR FAX topics by their continuous monitoring of crime and drug abuse issues and data sources. With the ongoing support of the Governor's Office of Crime Control & Prevention, the CESAR FAX continues to provide timely and relevant crime and drug abuse information in an easy-to-read format.

Dr. Eric D. Wish Director

## CESAR FAX Volume 5

## Table of Contents by Issue Title

TITLE	ISSUE NUMBER
Nearly One in Twenty U.S. High School Seniors Uses Marijuana Daily	1
National Pulse Check Quarterly Reports Reveal a Change in Traditional Cocaine and Heroin Drug Markets	2
First Use of Cigarettes and Beer/Wine Begins Before Age 15; Inhalants, Marijuana, and Liquor After Age 15	3
1994 DUF Annual Results Show Cocaine Use Continues Among Male Adult Arrestees	4
Household and Student Surveys Show Drug Use Down from Peaks Reached in the 70s	5
Reducing Underage Smoking: 83% of Marylanders Support Requiring ID to Buy Cigarettes from Vending Machines	
Majority of Marylanders Support Requiring Random Drug Testing of All High School Students	7
Poll Shows Percentage of Marylanders Who Support Marijuana Decriminalization Stable Since 1992	8
Consumption of Alcoholic Beverages in Maryland Continues to Decline	9
CESAR Completes First Statewide Pulse Check Pilot Study	10
Teens Believe Drugs, Lack of Parental Involvement, and Peer Pressure  Are to Blame for Youth Violence	11
Alcohol- and Drug-Related Spousal Assaults Declining in Maryland	12
Drug Strategies Releases "Keeping Score 1996"	13
Peer Pressure Influences Teen Involvement with Drugs, Gangs, and Guns	14
Police Chiefs Cite Drug Abuse as Most Serious Problem Facing Their CommunityAhead of Violent and Property Crimes	15
Poll Shows That Parents Seriously Underestimate Availability and Use of Drugs Among Their Children	16
Pending Legislation, H.R. 1271, Will Deal a Crippling Blow to the War on Drugs and Crime	17
Study Shows Personal Crime Costs \$450 Billion Annually	18

Drug Addiction Strikes Close to Home Among Maryland Youth	19
Student Marijuana Use Increases as Perceived Risk Decreases: Implications of a Possible 20-Year Cycle	20
CESAR Releases Report on Drug Use Among Female Juvenile Detainees in Maryland	21
Alcohol, Tobacco, and Marijuana Are Substances Used Most Frequently by U.S. High School Students	22
Unemployed U.S. Household Residents Report Higher Rates of Illicit Drug Use Than Employed Residents	23
Crack/Cocaine Epidemic Continues Among Arrestees in Middle America; Declining Among Those in East and West Coast Cities	24
National DAWN Data Show Significant Increases in Drug-Related Emergency Department Episodes	25
Injecting Drug Use Second Most Frequently Reported Risk Behavior for HIV  Infection	26
Experiment Shows Youth Who Participate in Big Brothers/Big Sisters Program  Less Likely to Initiate Drug and Alcohol Use	27
60% of D.C. Juvenile Arrestees Test Positive for Marijuana Use	28
New Study Finds Substance Abuse/Dependence Most Common Psychiatric Disorder Among Female Detainees	29
ONDCP Releases Spring 1996 National Pulse Check	30
New 1995 Annual Drug Use Forecasting Results: Cocaine Positives Down, Marijuana Positives Up Among Adult Male Arrestees	31
U.S. Residents' Greatest Concern About Drug Use: Crime/Violence and Impact on Children	32
Arrestee Methamphetamine Use Concentrated in West Coast DUF Sites	33
Marijuana Replaces Alcohol as the Most Frequently Cited Substance of Abuse Among Juveniles Entering Maryland Treatment Programs	34
1995 DUF Annual Report Includes Findings About Role of Drugs in the Commission of Crimes	35
Level of Alcohol Use Strongly Associated with Use of Illicit Drugs	36
Current Illicit Drug Use on the Rise Among Youth	37
Rise in Drug Use Among Youth Fueled Primarily by Marijuana	38

TITLE ISSUE NUMBER

Military Personnel Report Lower Rates of Illicit Drug Use, Higher Rates of Heavy Alcohol Use Than Civilians	39
Drug Positives Continue to Decline Among Tested U.S. Workforce	40
Study Finds That Lowering Legal Blood Alcohol Limit Saves Lives	41
Teens Report Cigarettes and Marijuana Easier to Buy Than Beer	42
New Report Describes Strategies to Reduce Workplace Substance Abuse	43
Voters in Arizona and California Approve Use of Marijuana for Medical Purposes	44
Texas Study Finds High Rates of Illicit Drug Use Among Problem Gamblers	45
CEWG Reports on Status of Substance Abuse in U.S	46
Annual Growth Rate of U.S. AIDS Incidence Waning	47
Are Welfare Recipients More Likely to Use Alcohol and Other Drugs?	48
Assessing Substance Use Among the Homeless: Similar Results Obtained from Interactive Voice Response Telephone Interviews and In-Person Interviews	49
DUF 24 Site Index Shows No End to High Levels of Recent Drug Use Among Arrestees	50

## CESAR FAX Volume 5

## Table of Contents by Subject

SUBJECT	ISSUE NUMBER
Alcohol use	
age disparity in	3
and crime/violence	
and driving	
and drug use	36
and peer pressure	14
by arrestees/detainees	
adults	29, 35
juveniles	21
by general population	9, 36, 39, 41
by juveniles	27
by military personnel	39
by students	
by treatment clients	
in workplace	
per capita consumption	
perceptions/opinions of	
racial disparity in	
sexual disparity in	
Allegany County data	10
Arrestees/detainees	
adults	
and drugs	
alcohol	
cocaine/crack	
marijuana	
methamphetamine	
PCP	
and psychiatric disorders	
juveniles	
spousal assault	
Audits and Surveys Worldwide, Incorporated	
Baltimore City data	
Blood alcohol limit	
Centers for Disease Control and Prevention (CDC)	
Community Epidemiology Work Group (CEWG)	
Crime  Diagnostic Interview Schedule (DIS)	11-13, 13, 16, 32, 33
Diagnostic Interview Schedule (DIS)	

SUBJECT ISSUE NUMBER

District of Columbia data	24, 28, 31, 33
District of Columbia Pretrial Services Agency	28
Drug Abuse Warning Network (DAWN)	25
Drug market/sales	
Drug purity/potency	2
Drug Strategies	13, 15, 43
Drug testing	
hair analysis	21, 48-49
in workplace	40, 43
of arrestees/detainees	24, 35
adults	4, 31, 33, 50
juveniles	17, 21, 28
of high school athletes/students	7
of homeless persons	49
perceptions/opinions of	7
SmithKline Beecham Drug Testing Index	40
urinalysis	4, 17, 21, 24, 28, 31, 33, 35, 40, 48, 50
Drug use	
age disparity in	3, 19, 21, 25, 30, 37, 46
and addiction	19
and alcohol use	36
and crime/violence	11-13, 32, 35
and HIV/AIDS	26
and legislation	17, 44
by arrestees/detainees	13, 24
adults	4, 29, 31, 33, 35, 50
juveniles	17, 21, 28
by emergency department patients	13, 25
by employment status	23
by gamblers	45
by general population	2, 5, 10, 23, 30, 36-37, 39, 45-46, 48
by homeless persons	
by juveniles	16, 38
by military personnel	39
by students	1, 3, 5, 11, 14, 20, 22
by treatment clients	10, 30, 34
by welfare recipients	48
for medicinal purposes	
gender disparity in	4
geographic disparity in	33, 46
in workplace	
legalization/decriminalization of	
mode of administration	30, 46
perceived risk of	
perceptions/opinions of	

SUBJECT ISSUE NUMBER

self-reported	, 20-23, 30,	34-39,	45, 48	3-49
underreporting of			21	, 48
Drug Use Forecasting (DUF) program	4, 17,	24, 31,	33, 35	5, 50
Drug-free workplace programs				43
Drugs				
availability/access			16, 32	2, 42
Clonidine				10
depressants				46
alcohol				
alprazolam (Xanax)				
barbiturates				
clonozepame (Klonopin)				
diazepam				
gamma hydroxybutrate (GHB)				
ketamine (Special K)				
Rohypnol				
tranquilizers				
hallucinogens				
PCP				
inhalants				
marijuana	,	, ,		,
narcotics	31, 33 3 1,	50, 12,	11, 10	', 17
heroin/opiates	2 10 22	25 30	38 46	5 49
methadone				
steroids				,
stimulants				
amphetamines				
cocaine				
crack				
ice	,	, ,		,
methamphetamine				
Ritalin				
tobacco				
Emergency department (ED) visits				
Employee assistance programs (EAPs)				
Family Privacy Protection Act (H.R. 1271)				
Gallup Organization				
Gambling				
Gangs				
HIV/AIDS				
Household surveys5-8, 16,				
J. S. Waxter Children's Center				
Legislation				
Louis Harris and Associates				
Luntz Research Corporation				42

SUBJECT ISSUE NUMBER

Maryland Adolescent Survey (MAS)	3
Maryland agencies	
Alcohol and Drug Abuse Administration (ADAA)	34
Comptroller of Treasury	9
Maryland State Department of Education (MSDE)	3
Maryland State Police (MSP)	
Maryland Alcohol and Tobacco Tax Annual Report	9
Maryland data	
counties (see also individual county listings)	10, 30
statewide	
Maryland Household Poll	6, 8, 19
Maryland Pulse Check	
Monitoring the Future (MTF)	
National Center on Addiction and Substance Abuse (CASA) at Columbia University	
National Crime Prevention Council	
National data	
National Household Survey on Drug Abuse (NHSDA)	
National Institute for Citizen Education in the Law	
National Institute of Justice (NIJ)4, 18, 31, 3	
National Institute on Alcohol Abuse and Alcoholism (NIAAA)	
National Institute on Drug Abuse (NIDA)	
Office of National Drug Control Policy (ONDCP)	
Partnership for a Drug-Free America	
Peer pressure	
Peter D. Hart Research Associates, Inc.	15
Police Foundation	15
Pretrial drug testing	28
Psychiatric disorders	29
Public/Private Ventures	27
Pulse Check	2, 30
Qualitative research	0, 30, 46
Research Triangle Institute (RTI)	
School-based surveys	7, 20, 22
SmithKline Beecham Drug Testing Index	40
Substance Abuse and Mental Health Services	
Administration (SAMHSA)	34, 36-38
Substance Abuse Management Information System (SAMIS)	34
Texas Commission on Alcohol and Drug Abuse	45
Tobacco use	
age disparity in	3
by arrestees/detainees	
by general population	39
by juveniles	6
by military personnel	
by students	3, 22

Treatment	
accessibility	43
admissions	
among homeless persons	
and recidivism	
and workplace	
costs	,
prison-based	
programs	43
Uniform Crime Reports (UCR)	12
University of Maryland Survey Research Center	
Violence	

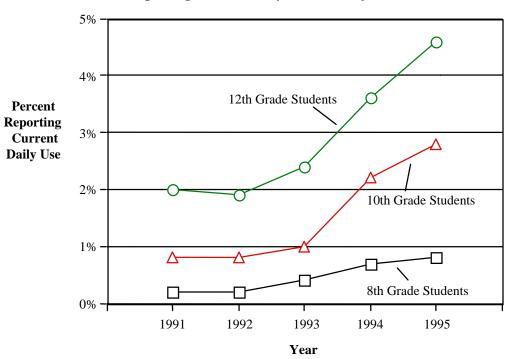
#### A Weekly FAX from the Center for Substance Abuse Research

University of Maryland at College Park

#### Nearly One in Twenty U.S. High School Seniors Uses Marijuana Daily

Recently released data from the 1995 Monitoring the Future Study show that marijuana use continues to increase among 8th, 10th, and 12th grade students. Lifetime, annual, and 30-day use of marijuana has been increasing among students in all three grades since 1992. Of particular concern, however, is the steady rise in current daily marijuana use—among 10th and 12th grade students. In 1995, nearly 1 in 20 twelfth grade students (4.6%) and 1 in 35 tenth grade students (2.8%) used marijuana daily. Daily use of marijuana among eighth grade students was considerably less (.8%).

#### Percentage of U.S. 8th, 10th, and 12th Grade Students Reporting Current Daily Use of Marijuana, 1991 - 1995



Current daily marijuana use is defined as the use of marijuana on 20 or more occasions in the past 30 days.

SOURCE: Adapted by CESAR from data from the 1995 Monitoring the Future Study, National Institute on Drug Abuse, released December 11, 1995.

#### ABSTRACTS OF EVALUATION ARTICLES NOW AVAILABLE ON CESAR BOARD

The National Evaluation Data and Technical Assistance Center (NEDTAC) is an evaluation resource funded by the Center for Substance Abuse Treatment (CSAT). Over 200 pages of abstracts from the NEDTAC data base of evaluation-related materials is available on CESAR's electronic bulletin board, under the NEDTAC Conference, via:

- · Modem: 301-403-8343 or 1-800-84-CESAR (toll-free for Maryland callers only)
- · World Wide Web: http://www.bsos.umd.edu/cesar/cesar.html
- · Internet gopher: inform.umd.edu (select Educational Resources, Colleges, BSOS, Departments, CESAR)

CESAR FAX is supported by a grant from the Governor's Office of Crime Control & Prevention.

CESAR FAX may be copied without permission. Please cite CESAR as the source.

•• 301-403-8329 (voice) •• 301-403-8342 (fax) •• CESAR@cesar.umd.edu (e-mail) ••

**January 22, 1996 Vol. 5, Issue 2** 

Distribution: 2,414

## A Weekly FAX from the Center for Substance Abuse Research

University of Maryland at College Park

## National Pulse Check Quarterly Reports Reveal a Change in Traditional Cocaine and Heroin Drug Markets

Data from the Summer 1995 and the Fall 1995 *Pulse Check* reports show that cocaine use has stabilized or declined across the nation and heroin use has increased, especially among young and middle-income adults. While cocaine use remains a serious problem in many areas, attitudes toward the drug may be changing. Ethnographers in Florida and Delaware indicate that cocaine use is "not as popular among adolescents and young adults as it once was"; it "is not seen as fashionable" (Fall 1995, p. 8). On the other hand, ethnographers in many areas report increased heroin use among teens and young adults, particularly middle-class suburbanites. Teens interviewed in Chicago say they "prefer heroin over cocaine because they perceive it to be a drug which makes the user 'calm, not crazy'" (Fall 1995, p. 5).

The declining demand for cocaine, coupled with the increasing demand for heroin, has apparently affected the drug markets. Traditionally, heroin and cocaine are sold by separate distributors, often in different areas of a city. However, an increasing number of sources, including the District of Columbia and Philadelphia, are reporting "double-breasted" dealing or "one plus one" sales, in which cocaine and heroin are sold by the same person (Fall 1995, pp. 6-7). In some areas where cocaine is seen as "going out of style", this may represent a transitional market trend in which dealers are "switching the product line and offering both drugs during the transition" (Summer 1995, p. 9). In New York and Atlanta, ethnographers report that some former crack sellers have switched over completely to heroin sales (Summer 1995, p. 7).

This deviation from the traditional single drug market has already had noticeable effects on heroin quality. Individuals who have not previously dealt heroin may not know enough about the drug to cut and package it properly. In New York, users report that inexperienced dealers often cut the heroin inconsistently; heroin from the same dealer may range in purity from 2% to 30%. In addition, it has also been reported that new heroin dealers may adulterate the heroin with "crazy stuff" not typically used to dilute heroin (Summer 1995, p. 7). These practices could result in an increased number of heroin overdoses or "increased numbers of heroin users appearing at emergency rooms for problems related to the substance with which heroin is mixed" (Fall 1995, p. 6). Increases in the number of heroin-related emergency room visits in the Baltimore Metro area have already been reported (see CESAR FAX, Volume 4, Issue 48).

Pulse Check uses quarterly conversations with police, ethnographers and epidemiologists working in the drug field, and providers of drug treatment services across the country to develop an up-to-date picture of what is going on in the world of illegal drug use. To receive a complimentary copy of the Summer 1995 or the Fall 1995 report, please contact the Office of National Drug Control Policy's Drugs and Crime Clearinghouse at 800-666-3332.

SOURCE: Adapted by CESAR from data from the Office of National Drug Control Policy (ONDCP), *Pulse Check: National Trends in Drug Abuse*, Summer 1995 and Fall 1995.

#### BOUND AND INDEXED COPY OF CESAR FAX VOLUME IV NOW AVAILABLE

Please contact CESAR to receive your complimentary bound copy of Volume IV, which contains all of the 1995 CESAR FAX issues, indexed by subject area as well as by issue number.

#### A Weekly FAX from the Center for Substance Abuse Research

University of Maryland at College Park

## First Use of Inhalants, Cigarettes, and Beer/Wine Begins Before Age 15, Liquor and Marijuana After Age 15

Data from the most recent Maryland Adolescent Survey show that over one-half of Maryland high school seniors who had ever used inhalants, cigarettes, or beer/wine did so before age 15. Use of inhalants (such as paint thinners, aerosols, and gasoline) began at a particularly early age-63% reported first use by age 12. Use of liquor and marijuana came later, mostly at ages 15 and 16. These findings illustrate the need for youth-oriented prevention programs that are both age and substance specific.

### Percentage of Maryland High School Senior Users' Who First Tried the Substance Before Age 15

Use of	Percentage		
Inhalants	99.8%		
Cigarettes	64.5		
Beer/Wine	55.1		
Liquor	44.4		
Marijuana	30.2		

<sup>\*</sup>Those who ever tried the substance.

SOURCE: Adapted by CESAR from data from the 1994 Maryland Adolescent Survey (MAS), Maryland State Department of Education (MSDE). For more information, contact Lu Morrisey of MSDE at 410-767-0301.

#### TREATMENT EVALUATION ABSTRACTS AVAILABLE ON CESAR BOARD

The National Evaluation Data and Technical Assistance Center (NEDTAC) is an evaluation resource funded by the Center for Substance Abuse Treatment (CSAT). Over 200 pages of abstracts from the NEDTAC data base of evaluation-related materials are available on CESAR's electronic bulletin board, under the NEDTAC Conference, via:

- · Modem: 301-403-8343 or 1-800-84-CESAR (toll-free for Maryland callers
- · World Wide Web: http://www.bsos.umd.edu/cesar/cesar.html
- · Internet gopher: inform.umd.edu (select Educational Resources, Colleges, BSOS, Departments, CESAR)

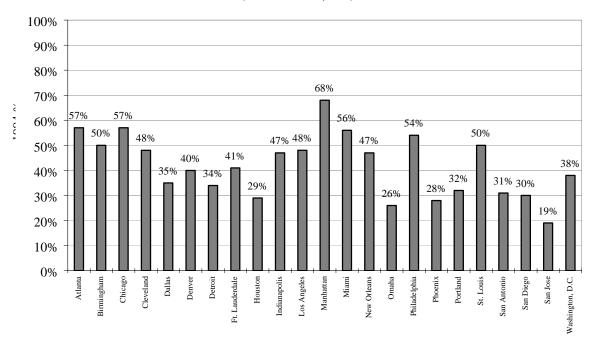
#### A Weekly FAX from the Center for Substance Abuse Research

University of Maryland at College Park

#### 1994 DUF Annual Results Show Cocaine Use Continues Among Male Adult Arrestees

Recently released findings from the Drug Use Forecasting (DUF) program for 1994 show that despite slight decreases, cocaine remains one of the most commonly used drugs among adult male arrestees. The percentage of males testing positive for cocaine in 1994 ranged from 19% (in San Jose) to 68% (in Manhattan). Cocaine-positive rates for females ranged from 18% (in San Diego) to 80% (in Manhattan).—While use of cocaine has declined substantially in the surveyed household and student populations, similar declines have not been found among arrestees.

#### Percentage of Adult Male Booked Arrestees Testing Positive for Cocaine, by DUF Site, 1994 (Total N=20,015)\*



\*Only 21 sites tested females in 1994. The female sample size at each site ranged from 68 to 542 (total N=7,839).

SOURCE: Adapted by CESAR from data from "Drug Use Forecasting: 1994 Annual Report on Adult and Juvenile Arrestees", National Institute of Justice. To receive a copy of this report, please contact the National Criminal Justice Reference Service (NCJRS) at 800-851-3420 or 301-251-5500.

#### \*\*\*ERRATUM\*\*\*

Last week's issue of the CESAR FAX (Issue 3) incorrectly listed the "percentage of Maryland 12th grade users who first tried inhalants before age 15" as 99.8%. The correct percentage is 43.9%. The percentage of Maryland 8th grade users who first tried inhalants before age 15 was 99.8%. We apologize for the error.

<sup>\*</sup>The sample size at each site ranged from 229 to 1,067.



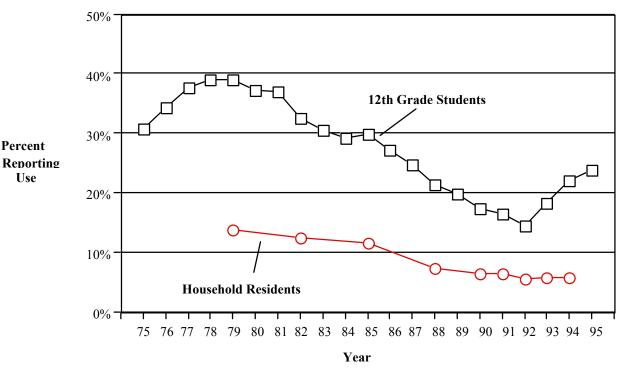
### A Weekly FAX from the Center for Substance Abuse Research

University of Maryland at College Park

## Household and Student Surveys Show Drug Use Down from Peaks Reached in the 70s

While the recent resurgence of drug use (primarily marijuana) among youths is cause for concern, the figure below shows that current drug use among household and student populations remains far below peak levels reached in the 1970s. These statistics suggest an overall decline in the use of drugs among the general population that is often overlooked in discussions of the persistent use among the more deviant and criminal segments of the population.

### Percentage of Household Residents and 12th Grade Students Reporting Use of Any Drug During the Past Month, 1975-1995, United States



SOURCE: Adapted by CESAR from data from the Substance Abuse and Mental Health Services Administration, Office of Applied Studies, National Household Survey on Drug Abuse and the National Institute on Drug Abuse, Monitoring the Future Study.

#### ORDER CESAR PUBLICATIONS DIRECTLY FROM THE CESAR BOARD!

It is now possible to order CESAR publications directly from the CESAR BOARD. CESAR's Electronic Publications Order Form is located in the Products conference of the CESAR BOARD. The CESAR BOARD is accessible 24 hours a day via the World Wide Web (http://www.bsos.umd.edu/cesar/cesar.html) as well as modem (301-403-8343 or 800-84-CESAR for Maryland callers).

February 19, 1996 Vol. 5, Issue 6

Distribution: 2,414

### A Weekly FAX from the Center for Substance Abuse Research

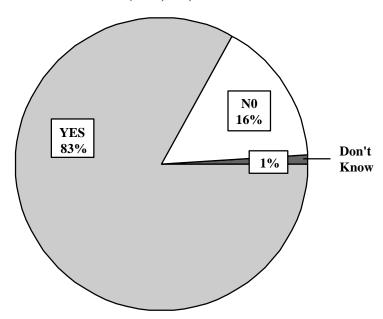
University of Maryland at College Park

#### Reducing Underage Smoking:

## 83% of Marylanders Support Requiring ID to Buy Cigarettes from Vending Machines

A recent Maryland household telephone survey conducted for CESAR found that a large proportion of Maryland residents believe that identification should be required to buy cigarettes from a vending machine in order to reduce underage smoking. Lately, state and national attention has been focused on controlling access to cigarettes by minors. All states prohibit the sale of cigarettes to minors, and in 34 states, including Maryland, it is illegal for underage youth to possess cigarettes. A large impediment to enforcing these laws is unmonitored cigarette vending machines, which provide underage youth easy access to cigarettes.

#### In Order to Reduce Underage Smoking, Should People Be Required to Show an I.D. Prior to Buying Cigarettes from a Vending Machine? (N=1,002)



SOURCES: "Minors Find Few Problems Buying Cigarettes," The Washington Post, January 2, 1996, pp. A1, A10, and statewide household telephone poll of adults 18 and older, conducted for CESAR by the University of Maryland Survey Research Center, College Park. For more information, contact Maggie Hsu of CESAR at 301-403-8329.

#### •••ERRATUM•••

The 1994 UMCP Student Drug Survey report (October 1995) contained errors in three tables. Tables 9, 15, and C1 have been corrected. Please contact CESAR if you would like a copy of the revised tables. We apologize for the error and the inconvenience.



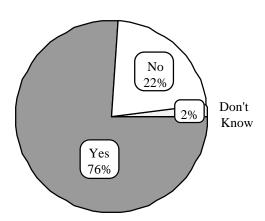
#### A Weekly FAX from the Center for Substance Abuse Research

University of Maryland at College Park

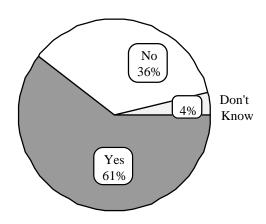
## Majority of Marylanders Support Requiring Random Drug Testing of All High School Students

In June 1995, the United States Supreme Court upheld an Oregon school district's policy of random drug testing for student athletes. Recently, a telephone opinion survey co-sponsored by CESAR found that 76% of Maryland household residents support requiring random drug testing of high school athletes. Moreover, 61% support requiring random drug testing of <u>all</u> high school students.

Should All High School ATHLETES
Be Required to Participate in
Random Drug Testing?
(N=1.002)



Should All High School STUDENTS
Be Required to Participate in
Random Drug Testing?
(N=1.002)



NOTE: Percentages may not add to 100 due to rounding.

SOURCE: Fall 1995 statewide household telephone poll of adults 18 and older, conducted for CESAR by the University of Maryland Survey Research Center, College Park. For more information, contact Maggie Hsu of CESAR at 301-403-8329.

### CESAR Speaker Series: "Drugs, Race, and Sentencing Guidelines"

CESAR and the UMCP Department of Criminology and Criminal Justice are co-hosting a lecture by Dr. Hubert Locke on "Drugs, Race, and Sentencing Guidelines." Dr. Locke is the Chair of the Sentencing Guidelines Commission of the State of Washington. The lecture will be held on March 11, 1996 at 7:00 pm at UMCP's LeFrak Hall, Room 225. For more information, contact CESAR at 301-403-8329.



#### A Weekly FAX from the Center for Substance Abuse Research

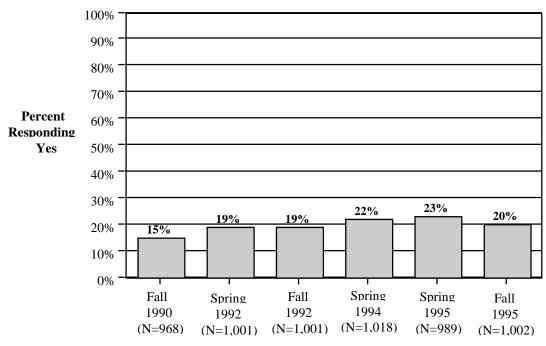
University of Maryland at College Park

### Poll Shows Percentage of Marylanders Who Support Marijuana Decriminalization Stable Since 1992

As part of a household telephone opinion poll, CESAR has been asking Marylanders their opinions on substance abuse related topics, including marijuana decriminalization. The percentage of Marylanders who believe adults should be able to possess small amounts of marijuana for personal use, without legal penalty, has remained at about 20% since 1992.

## **Percent Responding Yes to the Question:**

Do You Think Adults 21 and Older Should Be Able to Possess Small Amounts of Marijuana For Their Personal Use Without Legal Penalty?\*



<sup>\*</sup>The Fall 1992, Spring 1994, and Spring 1995 polls allowed for an additional response category, "It Depends." Two percent selected this answer in 1992, 2.5% in 1994, and 1.9% in 1995.

SOURCE: Fall 1995 statewide household telephone poll of adults 18 and older, conducted for CESAR by the University of Maryland Survey Research Center, College Park. For more information, contact Maggie Hsu of CESAR at 301-403-8329.

CESAR Speaker Series: "Drugs, Race, and Sentencing Guidelines"
Co-hosted by CESAR and the UMCP Department of Criminology and Criminal Justice

Hubert Locke. Chair Washington State Sentencing Guidelines Commission

> March 11. 1996. 7:00 pm UMCP's LeFrak Hall, Room 225

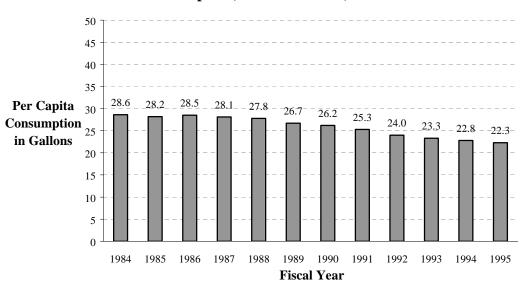
#### A Weekly FAX from the Center for Substance Abuse Research

University of Maryland at College Park

#### Consumption of Alcoholic Beverages in Maryland Continues to Decline

Maryland's Alcohol and Tobacco Tax Annual Report for fiscal year 1995 shows that the total per capita consumption of alcoholic beverages has decreased by 22% since 1984. The per capita consumption of beer and wine has decreased by about 20% while consumption of distilled spirits has decreased by 37%. Maryland per capita consumption is calculated using the entire state population--including nondrinkers and all age groups. Thus, the actual per capita consumption rate in Maryland may be higher among those who drink.

## Maryland Per Capita Consumption, in Gallons, of Distilled Spirits, Wine and Beer, FY 1984 - 1995\*



<sup>\*</sup>In Maryland, distilled spirits are any beverage, other than beer and wine, containing .05 percent or more of alcohol by volume. Per capita consumption is based on deliveries to retail licensees in the various subdivisions by holders of Maryland wholesalers' licenses and Maryland Department of Health total population estimates for each year. On average, 85% of alcohol sales in Maryland is of beer, 8% of wine, and 7% of distilled spirits.

SOURCE: Adapted by CESAR from Comptroller of the Treasury, Alcohol and Tobacco Tax Unit, State of Maryland Alcohol and Tobacco Tax Annual Report, Tax Year 1995.

CESAR Speaker Series: "Drugs, Race, and Sentencing Guidelines"

Co-hosted by CESAR and the UMCP Department of Criminology and Criminal Justice

Hubert Locke, Chair

Washington State Sentencing Guidelines Commission March 11, 1996, 7:00 pm

UMCP's LeFrak Hall, Room 225, Open to the Public

March 18, 1996 Vol. 5, Issue 10

Distribution: 2,414

#### A Weekly FAX from the Center for Substance Abuse Research

University of Maryland at College Park

#### CESAR Completes First Statewide Pulse Check Pilot Study

CESAR recently completed a pilot study of the Maryland Pulse Check, the first state-level qualitative drug use monitoring project modeled after the Office of National Drug Control Policy's National Pulse Check program. The goal of the Maryland Pulse Check is to obtain qualitative data from interviews with a variety of professionals working on the front lines of the drug problem in Maryland and to provide that information in a timely manner to state and local policymakers, program administrators, and community activists. To determine the feasibility of conducting a Pulse Check project on a state level, CESAR compiled lists of contacts and then conducted preliminary telephone interviews to recruit potential participants. This past fall, CESAR pilot tested the project in two Maryland localities--Allegany County and Baltimore City. Among the findings were the following:

- "Use of inhalants has raised considerable concern among local law enforcement agencies, school administrators, and treatment specialists [in Allegany County]. Of primary concern has been the increasing number of students in the junior and senior high schools who are experimenting by 'huffing' such substances as 'white-out,' gold spray paint, computer cleaner, and nitrous oxide" (p. 7).
- In Allegany County, "recent concern . . . has been raised over the increasing number of adolescents who have been diagnosed with attention deficit disorder (ADD). Such diagnoses have led to an increase in the amount of Ritalin (methylphenidate) that is prescribed throughout the county. School and law enforcement officials have subsequently noticed an increase in the drug's availability on the black market, for adult and adolescent use" (p. 8).
- In Baltimore City, "treatment, prevention, and ER sources report high rates of polydrug use among their clients. Cocaine and heroin combinations are common. . . . Many also use heroin and cocaine with alcohol" (p. 9).
- "Several treatment and prevention contacts [in Baltimore City] report an increase in Clonidine (an antihypertensive) use among methadone clients during the past three years. Clonidine is said to magnify or intensify the effect of methadone" (p. 12).

The authors concluded from the pilot study that the Maryland Pulse Check is a unique method of collecting information on emerging community drug trends that have not yet registered in the quantitative indicators. CESAR is currently exploring options for funding a future statewide Maryland Pulse Check study.

SOURCE: Heather L. Pfeifer, Margaret Hsu, and Eric D. Wish, *Using Qualitative Research to Examine Emerging Drug Trends: The Maryland Pulse Check Project Pilot Study*, February 1996. Presented at the March 1996 meeting of the American Criminal Justice Society. For more information, contact Heather Pfeifer of CESAR at 301-403-8329.

#### RESULTS OF MARYLAND PULSE CHECK PILOT STUDY NOW AVAILABLE

To receive a complimentary copy of "Using Qualitative Research to Examine Emerging Drug Trends: The Maryland Pulse Check Project Pilot Study" contact CESAR by phone (301-403-8329), fax (301-403-8342), or e-mail (cesar@cesar.umd.edu).

March 25, 1996 Vol. 5, Issue 11

Distribution: 2,414

#### A Weekly FAX from the Center for Substance Abuse Research

University of Maryland at College Park

# Teens Believe Drugs, Lack of Parental Involvement, and Peer Pressure Are to Blame for Youth Violence

A recent national study surveyed public, private, and parochial school students, grades 7 through 12, about their views on violence and crime. When asked what factors deserve a lot of blame for the prevalence of youth violence, 61% cited drugs and more than half cited a lack of parental involvement (53%) and peer pressure (52%). The influence of music and television on violence--an argument given much attention lately--was largely dismissed by teenagers.

# Percentage of U.S. Teenagers Who Think Each Factor Deserves <u>a Lot of Blame</u> for Youth Violence

(N=2,023)

Factor	Percentage
Drugs	61%
Lack of parental involvement in teenagers' lives	53
Peer pressure	52
A lack of values	36
The criminal justice system	29
Not having enough money to live on	24
Young people's unhappiness about their futures	20
The music young people listen to	17
Television	16
Boredom	15

NOTE: This national poll was conducted by Louis Harris & Associates on behalf of the National Teens, Crime, and the Community Program, a program of the National Institute for Citizen Education in the Law and the National Crime Prevention Council.

SOURCE: Adapted by CESAR from National Institute for Citizen Education in the Law and National Crime Prevention Council, *Between Hope and Fear: Teens Speak Out on Crime and the Community*, December 1995. For more information please contact Ms. Katya Goldberg of the National Institute for Citizen Education in the Law at 202-546-6644, extension 226.

#### WHAT DO MARYLANDERS THINK ABOUT SUBSTANCE ABUSE?

The views of Marylanders on such topics as the extent of drug use in Maryland and needle exchange programs are presented in "What Marylanders Think About Drugs: Results from the Spring 1995 Maryland Household Opinion Poll." To receive a complimentary copy, contact CESAR by phone (301-403-8329), fax (301-403-8342), or e-mail (cesar@cesar.umd.edu).

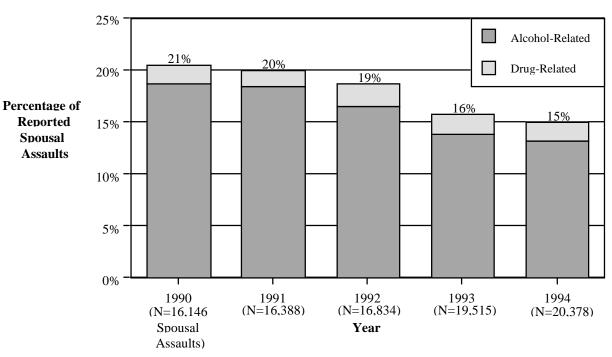
A Weekly FAX from the Center for Substance Abuse Research

University of Maryland at College Park

#### Alcohol- and Drug- Related Spousal Assaults Declining in Maryland

The Maryland State Police maintain information on complaints of domestic assaults, including whether the assault involved drug or alcohol use by either partner. Over the past 5 years, the percentage of reported spousal assaults that were alcohol or drug related has decreased from 21% to 15%. As with other indicators of substance use, it is difficult to determine whether this change reflects an actual decrease in alcohol- and drug-related spousal assualts or other factors, such as police and/or prosecutorial discretion or shifts in enforcement policies.

### Alcohol- and Drug-Related Spousal Assaults Reported to Maryland State Police, 1990-1994



SOURCE: Adapted by CESAR from data from the 1994 Maryland State Police Uniform Crime Report.

#### RESULTS OF MARYLAND PULSE CHECK PILOT STUDY NOW AVAILABLE

To receive a complimentary copy of "Using Qualitative Research to Examine Emerging Drug Trends: The Maryland Pulse Check Project Pilot Study" contact CESAR by phone (301-403-8329), fax (301-403-8342), or e-mail (cesar@cesar.umd.edu).

April 8, 1996 Vol. 5, Issue 13

Distribution: 2,414

### A Weekly FAX from the Center for Substance Abuse Research

University of Maryland at College Park

#### Drug Strategies Releases "Keeping Score 1996"

Keeping Score 1996 examines the effectiveness of federal drug policy by looking at a variety of statistics and reports that reflect the extent and effects of drug abuse across the nation. The report concentrates on four major areas: drug use and drug addiction, drugs and crime, drugs and the workplace, and drug abuse and health. In addition, the report summarizes programs in each of these areas that have been proven to work. Some of the key findings follow:

- One in five Federal prison inmates is a low-level drug offender with no history of violence, and one in five of all drug offenders in state prisons has no previous criminal history.
- Less than 10% of Federal inmates who are addicted to drugs have treatment available to them, despite the fact that "research over the past decade confirms that intensive prison treatment programs can reduce recidivism by half after release" (p. 11).
- Alcohol and drug abuse is associated with family violence. "Three-fourths of men charged with domestic battery in a 1992 study reported by the National Research Council tested positive for alcohol, while half tested positive for illegal drugs" (p. 13).
- Drug treatment improves work performance--employees receiving drug treatment had lower rates of absenteeism, incomplete work, and mistakes at work.
- The number of national drug-related emergency room visits increased by 38% and the number of drug-related deaths increased by 33% from 1990 to 1994.
- "Providing treatment to all addicts in the United States would save more than \$150 billion in social costs over the next 15 years . . . while requiring just \$21 billion in treatment costs" (p. 23).

The study concludes that the "Federal drug budget . . . should support cost-effective approaches to the nation's drug problems," investing in "innovation as well as . . . apply[ing] what we have already learned about what works" (p. 29). To receive a full copy of the report, please fax a request, along with your name and mailing address, to Drug Strategies at 202-663-6110.

SOURCE: Adapted by CESAR from Drug Strategies, Keeping Score 1996, Washington, D.C., 1996.

#### KEEPING SCORE 1996 NOW AVAILABLE ON CESAR BOARD

The Drug Strategies' reports "Keeping Score 1995" and "Keeping Score 1996" can be viewed or downloaded from CESAR's electronic bulletin board, under the Drugs Conference, via:

- · Modem: 301-403-8343 or 1-800-84-CESAR (toll-free for Maryland callers only)
  - · World Wide Web: http://www.bsos.umd.edu/cesar/cesar.html
- · Internet gopher: inform.umd.edu (select Educational Resources, Colleges, BSOS, Departments, CESAR)

April 15, 1996 Vol. 5, Issue 14

Distribution: 2,414

#### A Weekly FAX from the Center for Substance Abuse Research

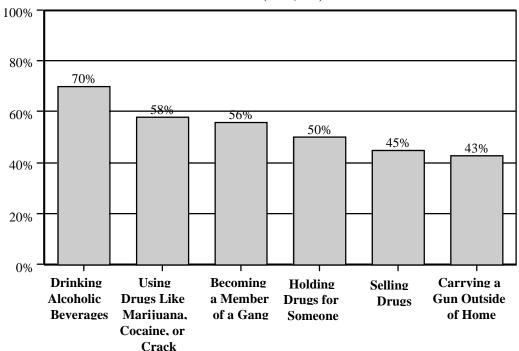
University of Maryland at College Park

#### Peer Pressure Influences Teen Involvement with Drugs, Gangs, and Guns

According to the results of a recent national survey of students in grades 7 through 12, teens believe that peer pressure has a considerable influence on their involvment with drugs, gangs, and guns. A majority of students reported that pressure from friends would influence them to drink, use drugs, or become a member of a gang. A slightly lower percentage reported that peer pressure would influence them to hold drugs for someone, sell drugs, or carry a gun. These findings suggest the need for programs that teach teenagers how to handle peer pressure.

### Percentage of U.S. Teenagers Who Think Peer Pressure Would Have an Influence on Selected Activities

(N=2,023)



NOTE: This national poll was conducted by Louis Harris & Associates on behalf of the National Teens, Crime, and the Community Program, a program of the National Institute for Citizen Education in the Law and the National Crime Prevention Council.

SOURCE: Adapted by CESAR from National Institute for Citizen Education in the Law and National Crime Prevention Council, *Between Hope and Fear: Teens Speak Out on Crime and the Community*, December 1995. For more information please contact Ms. Katya Goldberg of the National Institute for Citizen Education in the Law at 202-546-6644, extension 226.

#### VISIT THE CESAR HOME PAGE ON THE WORLD WIDE WEB

CESAR's home page provides access to a variety of Maryland and national sources of substance abuse information. Visit the CESAR home page at:

http://www.bsos.umd.edu/cesar/cesar.html

April 22, 1996 Vol. 5, Issue 15

Distribution: 2,414

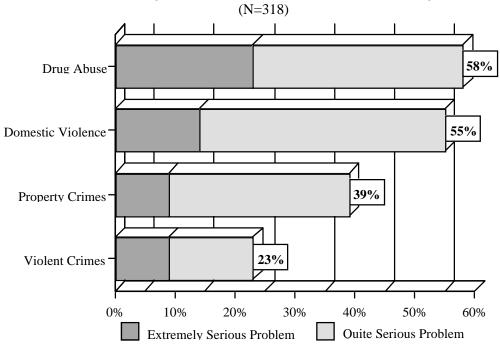
#### A Weekly FAX from the Center for Substance Abuse Research

University of Maryland at College Park

## Police Chiefs Cite Drug Abuse as Most Serious Problem Facing Their Community--Ahead of Violent and Property Crimes

According to the results of a recent national survey, the majority of police chiefs across the nation (58%) consider drug abuse to be a more serious problem in their communities than domestic violence, property crimes, or violent crimes. Further, 82% of police chiefs in large cities (with a population in excess of 100,000) cited drug abuse as an extremely or quite serious problem. The telephone survey, commissioned by the Police Foundation and Drug Strategies, was conducted by Peter D. Hart Research Associates in February and March 1996. To obtain a copy of the survey results, "Drugs and Crime Across America: Police Chiefs Speak Out", please fax a request, along with your name and address, to Drug Strategies at 202-663-6110.

## Percentage of U.S. Police Chiefs Who Believe the Problem Is Extremely or Quite Serious for Their Community



NOTE: This national poll was conducted by Peter D. Hart Research Associates on behalf of the Police Foundation and Drug Strategies.

Telephone interviews were conducted with 318 chiefs of police from the end of February through the first week of March 1996.

SOURCE: Adapted by CESAR from Drug Strategies and the Police Foundation, *Drugs and Crime Across America: Police Chiefs Speak Out*, April 1996.

#### VISIT THE CESAR HOME PAGE ON THE WORLD WIDE WEB

CESAR's home page provides access to a variety of Maryland and national sources of substance abuse information. Visit the CESAR home page at:

http://www.bsos.umd.edu/cesar/cesar.html

April 29, 1996 Vol. 5, Issue 16

Distribution: 2,414

#### A Weekly FAX from the Center for Substance Abuse Research

University of Maryland at College Park

# Poll Shows That Parents Seriously Underestimate Availability and Use of Drugs Among Their Children

According to the results of a national survey, 34% of parents of teens thought their child had been offered drugs, while over one-half (52%) of the teens reported being offered drugs. This disparity is even greater for youth--7% of parents thought their preteen had ever been offered drugs, while 23% of the youths said they actually had. Parents' perceptions of their children's drug use is not much better. While parents of preteens had fairly accurate perceptions of their children's experimentation with marijuana and cocaine, they underestimated their children's use of inhalants. Parents of teenagers seriously underestimated their children's use of all three of these substances. According to the authors, "parents need to understand the true vulnerability of their kids to drug experimentation today, and to educate themselves about drug use so that they can have greater confidence in listening to, talking with, and educating their children" (p. 12).

## Drug Availability and Use Among U.S. Students, Grades 4-12, Parents' Perceptions Versus Students' Self-Reports, 1995\*

	<u>Prete</u>	ens	<u>Teena</u>	<u>igers</u>
	(Grade	s 4-6)	(Grades	<u>  7-12)</u>
	Parents'	Youth	Parents'	Teens
Student's Experiences	Perceptions	Reported	Perceptions	Reported
Anyone ever tried to sell or give drugs to student	7%	23%	34%	52%
Student tried marijuana at least once	1	2	14	38
Student tried cocaine/crack at least once	1	1	3	8
Student tried inhalants at least once	1	6	3	23

<sup>\*</sup>This national survey was conducted by Audits & Surveys Worldwide, Inc. on behalf of the Partnership for a Drug-Free America. Self-administered questionnaires were given to a randomly selected sample of 2,424 youth (grades 4-6), 6,096 teenagers (grades 7-12) and 822 parents (adults aged 18 and older who were parents of children under 19). The survey was conducted in May and June of 1995. For more information, contact Steve Dnistrian of the Partnership at 212-973-3504.

SOURCE: Adapted by CESAR from Partnership for a Drug-Free America, 1995 Partnership Attitude Tracking Study, February 1996.

#### VISIT THE CESAR HOME PAGE ON THE WORLD WIDE WEB

CESAR's home page provides access to a variety of Maryland and national sources of substance abuse information. Visit the CESAR home page at:

http://www.bsos.umd.edu/cesar/cesar.html

May 6, 1996 Vol. 5, Issue 17

Distribution: 2,430

#### A Weekly FAX from the Center for Substance Abuse Research

University of Maryland at College Park

## Pending Legislation, H.R. 1271, Will Deal a Crippling Blow to the War on Drugs and Crime

On April 18 the Senate Governmental Affairs Committee approved H.R. 1271, the "Family Privacy Protection Act." The House passed the bill by a vote of 418 to 7. The bill, which is part of the Contract with America, states that those seeking the participation of minors in a federally funded survey or questionnaire on sensitive issues (e.g., illegal and antisocial behavior, sexual behavior or attitudes, religious beliefs, privileged relationships) must obtain the **prior written consent** of a parent or guardian.

If this bill is passed by the full Senate as is, federally funded activities such as the following will be made impractical or extremely costly:

- Monitoring the Future, a national survey of drug, alcohol, and tobacco use among students in grades 8 through 12 that has been conducted since 1976.
- The National Survey of High School Students Regarding Firearms Ownership and Use.
- The Youth Risk Behavior Survey, conducted by the Centers for Disease Control and Prevention.
- Studies of the links between drug use, violence, and crime among youth detained by the juvenile justice system, including the national Drug Use Forecasting (DUF) Program.
- School- and community-based assessments of the need for programs aimed at preventing gang activity, violence, and alcohol/drug abuse and evaluations of the effectiveness of such programs (e.g., D.A.R.E.).

The above types of studies, all of which are already conducted in compliance with stringent federal regulations for the protection of research participants, will be virtually impossible to conduct if researchers or school administrators must first contact and obtain the written permission of a large number of parents or guardians.

At a time when the country is determined to stop illegal drug use and violence among youth, it would be self-defeating for Congress--in the name of protecting families--to impede the collection of the very information that is needed to develop and evaluate programs that address drug use and crime among the nation's youth.

#### H.R. 1271 AVAILABLE ON CESAR'S HOME PAGE

A copy of H.R. 1271 is available on CESAR's World Wide Web home page, under the Legislation Conference of the CESAR BOARD. A copy of the bill is also available from CESAR.

http://www.bsos.umd.edu/cesar/cesar.html

May 13, 1996 Vol. 5, Issue 18

Distribution: 2,430

#### A Weekly FAX from the Center for Substance Abuse Research

University of Maryland at College Park

#### Study Shows Personal Crime Costs \$450 Billion Annually

A recently released research report provides estimates of the costs and consequences of personal crime in America. The estimates are produced using tangible losses, such as medical expenses and property loss, as well as intangible losses--pain, suffering, and lost quality of life. The study estimates that personal crimes cost an estimated \$450 billion annually, the majority (\$426 billion) lost to violent crimes. Rape causes the highest annual victim costs, followed by assault, murder, drunk driving, and child abuse. A copy of the report may be ordered from the National Criminal Justice Reference Service at 800-851-3420 or 301-251-5500.

#### Estimated Annual Losses Due to Personal Crime, in Billions, 1987-1990\*

Type of Crime	Annual Losses in Billions
Rape and Sexual Assault	\$127
Assault or Attempt	93
Murder	71
Drunk Driving (including fatalities)	61
Child Abuse (including sexual assault)	56
Robbery or Attempt	11
Larceny or Attempt	9
Burglary or Attempt	9
Motor Vehicle Theft or Attempt	7
Arson (including fatalities)	7
Total	\$450

<sup>\*</sup>Annual losses estimated in 1993 dollars. Total does not equal the sum of the types of crimes due to rounding.

SOURCE: Adapted by CESAR from data from Ted R. Miller, Mark A. Cohen, and Brian Wiersema, *Victim Costs and Consequences: A New Look*, National Institute of Justice Research Report, February 1996. For more information, contact Ted Miller at 301-731-9891, extension 103.

#### CESAR FAX ISSUES NOW AVAILABLE ON CESAR BOARD

Current issues of the CESAR FAX--including graphics--are now available on CESAR's electronic bulletin board, the CESAR BOARD. The issues can be printed directly from the web or downloaded and viewed from a graphics program if accessing the Board via a modem.

WWW: http://www.bsos.umd.edu/cesar/cesar.html Modem: 301-403-8343 or 800-84-CESAR (Maryland callers only)

May 20, 1996 Vol. 5, Issue 19

Distribution: 2,430

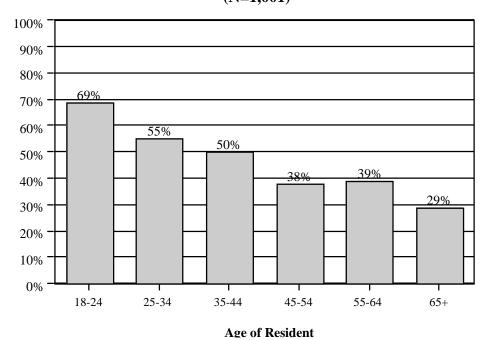
#### A Weekly FAX from the Center for Substance Abuse Research

University of Maryland at College Park

#### Drug Addiction Strikes Close to Home Among Maryland Youth

A national poll conducted in 1995 reported that 49% of Americans knew someone addicted to illegal drugs (see CESAR FAX Volume 4, Issue 15). A recent household telephone survey conducted in Maryland found similar results--47% reported that they personally knew a relative, close friend, neighbor, or co-worker addicted to an illegal drug. However, this overall figure masks the startling impact of addiction on youth. Over two-thirds (69%) of Marylanders age 18 to 24 knew someone addicted to illegal drugs.

# Percentage of Maryland Household Residents Reporting That They Personally Know Someone Who has Ever Been Addicted to an Illegal Drug, by Age, Fall 1995 (N=1,001)



SOURCE: Statewide household telephone poll of adults 18 and older, conducted for CESAR by the University of Maryland Survey Research Center, College Park. For more information, contact Maggie Hsu at 301-403-8329.

#### CDC ANNOUNCES NEW HIV/AIDS TREATMENT INFORMATION SERVICE

The Centers for Disease Control and Prevention (CDC) now offers a new HIV/AIDS Treatment Information Service for people living with HIV disease, their families and friends, and health care providers. Write P.O. Box 6303, Rockville, MD 20849-6303 or call 1-800-HIV-0440.

#### A Weekly FAX from the Center for Substance Abuse Research

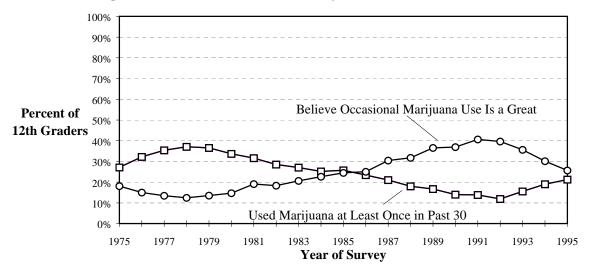
University of Maryland at College Park

# Student Marijuana Use Increases as Perceived Risk Decreases: Implications of a Possible 20-Year Cycle

Data from the national Monitoring the Future survey show that past-month use of marijuana among 12th graders has been rising since 1992 (see figure). At the same time, the percentage of seniors who believe that occasional marijuana use is a great risk to the user has been declining. Similar results were found among 8th and 10th grade students.

In addition, the figure below suggests that marijuana use may run in 20-year cycles. Drug historian Dr. David Musto has noted that when drug use trends turn down, anti-drug education efforts decline. Thus, society fails to educate its youngest members about lessons learned from prior drug epidemics. The kindergartners of 1996, the next generation of potential teen users, should continue to be exposed to prevention programs, even if the current rise in marijuana use starts to wane.

### Percentage of U.S. 12th Graders Reporting Past-Month Use of Marijuana Versus Percentage Who Believe Occasional Marijuana Use Is a Great Risk, 1975-1995



SOURCE: Adapted by CESAR from data from December 11, 1995, press release on the 1995 Monitoring the Future Study, National Institute on Drug Abuse.

#### WANT TO LEARN MORE ABOUT AMERICA'S RESPONSE TO DRUG USE?

For more information about the history of America's response to drug use, order the CESAR Speaker Series videotape, "America's Response to Drug Use: Lessons From the Past" by Dr. David Musto. Each videotape is approximately 1 1/2 hours long and is available for \$22 plus \$5 postage and handling. Orders can be placed through the Flagship Channel Program Coordinator at 301-405-3610.

CESAR FAX is supported by a grant from the Governor's Office of Crime Control & Prevention. CESAR FAX may be copied without permission. Please cite CESAR as the source.

June 3, 1996 Vol. 5, Issue 21

Distribution: 2,450

#### A Weekly FAX from the Center for Substance Abuse Research

University of Maryland at College Park

### CESAR Releases Report on Drug Use Among Female Juvenile Detainees in Maryland

Since 1992 CESAR has been conducting a series of studies on drug use among juvenile detainees in Maryland. The most recent study assesses drug use among female juvenile detainees at the Thomas J.S. Waxter Children's Center in Laurel, Maryland. This study included the collection and testing of hair specimens to supplement the interview and urine test data. Urine specimens were analyzed for 10 drugs\* and alcohol; hair specimens were analyzed for marijuana, cocaine, opiates, amphetamines, and PCP. Among the findings were the following:

- 84% of the youths reported ever using alcohol; 71% reported ever using cigarettes; and 71% reported ever using marijuana.
- The median age for first use of drugs was 13 years old for alcohol, cigarettes and inhalants and 14 for marijuana, amphetamines, cocaine, and PCP.
- Youths significantly underreported the extent of their drug use. Three-quarters of the youths who tested positive for cocaine by hair analysis reported in the research interview that they had never tried cocaine.
- As in the previous studies in this series, youths charged with drug offenses had the highest rate of positive test results (62% positive for any drug).
- A number of the youths indicated they used drugs "to forget about problems" or things troubling them. The most frequently mentioned substances in this context were cigarettes (18%), marijuana (17%), and alcohol (13%).

\*Marijuana, cocaine, opiates, PCP, amphetamines, methaqualone, methadone, benzodiazepines, propoxyphene, and barbiturates.

SOURCE: E. D. Wish, T. A. Gray, and E. B. Levine (1996). "Recent Drug Use in Female Juvenile Detainees: Estimates from Interviews, Urinalysis, and Hair Analysis." For more information, contact Eric Wish or Tom Gray of CESAR at 301-403-8329.

## NEW CESAR REPORT ON DRUG USE AMONG FEMALE JUVENILE DETAINEES NOW AVAILABLE

To receive a complimentary copy of "Recent Drug Use in Female Juvenile Detainees: Estimates from Interviews, Urinalysis, and Hair Analysis" contact CESAR by phone (301-403-8329), fax (301-403-8329), or e-mail (cesar@cesar.umd.edu). Copies of previous studies in this series (Study 1: Thomas J. Waxter Children's Center and Study 2: Alfred D. Noyes Children's Center) are also available.

June 10, 1996 Vol. 5, Issue 22

Distribution: 2,450

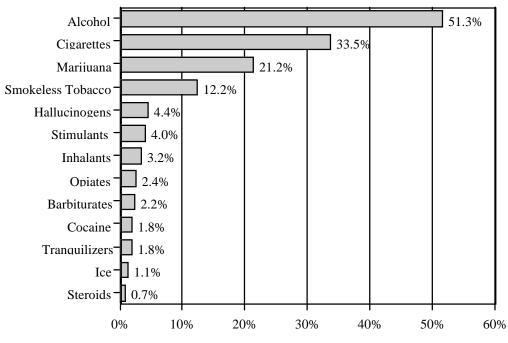
#### A Weekly FAX from the Center for Substance Abuse Research

University of Maryland at College Park

# Alcohol, Tobacco, and Marijuana Are Substances Used Most Frequently by U.S. High School Students

Data from the 1995 Monitoring the Future Study show that three of the four substances most frequently used among U.S. 12th grade students are licit substances. One-half (51.3%) of high school seniors reported using alcohol within the past 30 days; cigarette and smokeless tobacco use was reported by 33.5% and 12.2% respectively. Marijuana was the only illicit substance which was used by seniors at a similar level (21.2%). Other illicit drug use was much lower, ranging from 4.4% for hallucinogens to .7% for steroids. Similar results were found for 8th and 10th grade students.

#### Percentage of U.S. 12th Grade Students Reporting Current Use of Substances, 1995



Percentage Reporting Use in Past 30 Days

SOURCE: Adapted by CESAR from data from the December 11, 1995 press release on the 1995 Monitoring the Future Study, National Institute on Drug Abuse.

#### CESAR FAX ISSUES NOW AVAILABLE ON CESAR BOARD

Current issues of the CESAR FAX--including graphics--are now available on CESAR's electronic bulletin board, the CESAR BOARD. The issues can be printed directly from the web or downloaded and viewed from a graphics program if accessing the Board via a modem.

WWW: http://www.bsos.umd.edu/cesar/cesar.html Modem: 301-403-8343 or 800-84-CESAR (Maryland callers only)

CESAR FAX is supported by a grant from the Governor's Office of Crime Control & Prevention. CESAR FAX may be copied without permission. Please cite CESAR as the source.

June 17, 1996 Vol. 5, Issue 23

Distribution: 2,450

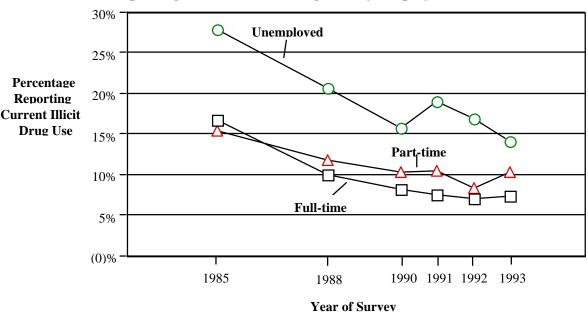
#### A Weekly FAX from the Center for Substance Abuse Research

University of Maryland at College Park

## Unemployed U. S. Household Residents Report Higher Rates of Illicit Drug Use Than Employed Residents

A recently released analysis of data from the National Household Survey on Drug Abuse (NHSDA) show that from 1985 to 1993, rates of illicit drug use within the past 30 days were consistently higher among unemployed household residents than among full- and part-time employed residents. In addition, part-time workers reported a higher rate of current drug use than full-time workers. However, drug use decreased significantly among all three groups over this time period. For further information, contact Janet Greenblatt of the Substance Abuse and Mental Health Services Administration at 301-443-7980.

#### Percentage of U.S. Household Residents Aged 18-49 Reporting Current Illicit Drug Use, by Employment Status, 1985-1993\*



<sup>\*</sup>Residents who were retired, disabled, homemakers, students, or "others" are not included in this graph.

SOURCE: Adapted by CESAR from data from John P. Hoffman, Cindy Larison, and Angela Brittingham, "Drug Use Among U.S. Workers: Prevalence and Trends by Occupation and Industry Categories," prepared by the National Opinion Research Center for the Substance Abuse and Mental Health Services Administration, Office of Applied Studies, April 1996.

#### CESAR FAX ISSUES NOW AVAILABLE ON CESAR'S HOME PAGE

Current issues of the CESAR FAX--including graphics--are now available on CESAR's world wide web home page, under the CESAR BOARD. The issues can also be downloaded and viewed from a graphics program if accessing the Board via a modem.

WWW: http://www.bsos.umd.edu/cesar/cesar.html Modem: 301-403-8343 or 800-84-CESAR (Maryland callers only)

June 24, 1996 Vol. 5, Issue 24

Distribution: 2,470

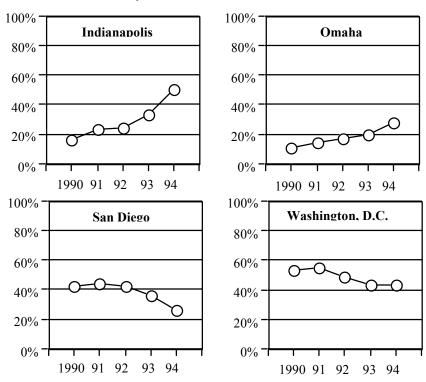
### A Weekly FAX from the Center for Substance Abuse Research

University of Maryland at College Park

## Crack/Cocaine Epidemic Continues Among Arrestees in Middle America; Declining Among Those in East and West Coast Cities

Findings presented at the annual Drug Use Forecasting (DUF) director's meeting in June showed that the crack/cocaine epidemic is in decline among arrestees in East and West Coast cities but appears to be continuing as strong as ever among arrestees in Midwest cities. At 15 of the DUF locations nationwide, including San Diego and Washington, D.C., rates of detected crack/cocaine use have gradually decreased. However, at the other 9 DUF sites, mostly located in Midwest cities such as Indianapolis and Omaha, rates of crack/cocaine use have reached a plateau or are expanding. According to the authors, "these findings underscore the need for local drug use statistics, such as provided by the DUF program, because of geographical variation in the prevalence and timing of the popularity for any specific drug" (p. i).

## Percentage of Arrestees Testing Positive for Crack/Cocaine, by Selected DUF Site, 1990-1994



SOURCE: Adapted by CESAR from data from Andrew L. Golub, Farrukh Hakeem, and Bruce D. Johnson, "Monitoring the Decline in the Crack Epidemic with Data from the Drug Use Forecasting Program," presented at the DUF Site Director's Meeting, June 8, 1996. For more information, contact Andrew Lang Golub of the John Jay College of Criminal Justice, at 212-237-8093.

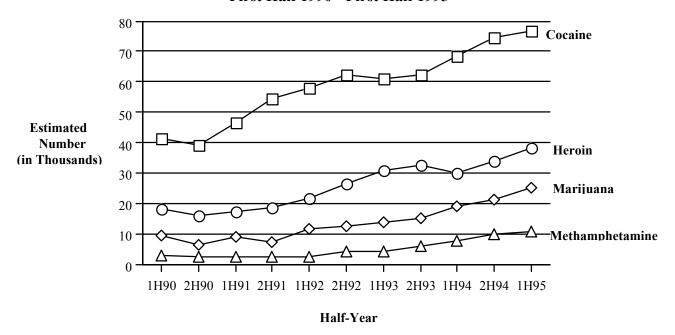
#### A Weekly FAX from the Center for Substance Abuse Research

University of Maryland at College Park

## National DAWN Data Show Significant Increases in Drug-Related Emergency Department Episodes

Preliminary data from the Drug Abuse Warning Network (DAWN) for the first 6 months of 1995 show that individuals suffering negative health consequences of illicit drug use continue to seek services from hospital emergency departments (EDs) across the nation. Significant increases were found among ED episodes related to cocaine (12%), heroin (27%), marijuana (32%), and methamphetamine (35%) compared with data from the first half of 1994. One possible explanation for the increases in the cocaine- and heroin-related ED visits is that a cohort of users is experiencing chronic effects of long-term drug use. "DAWN data show that the proportion of drug-related episodes among persons aged 35 years and older has been increasing. As drug users age . . . they become susceptible to a variety of health problems which are exacerbated by drug use, especially the cumulative effects of prolonged use. These individuals may be using emergency departments for treatment of nonurgent health problems" (p. 13).

#### Estimated Number (in Thousands) of Cocaine-, Heroin-, Marijuana-, and Methamphetamine-Related U.S. Emergency Department Episodes, First Half 1990 - First Half 1995



SOURCE: Adapted by CESAR from data from the Substance Abuse and Mental Health Services Administration (SAMHSA), "Preliminary Estimates from the Drug Abuse Warning Network," Advance Report Number 14, May 1996. For more information, contact SAMHSA at 301-443-7980.

July 8, 1996 Vol. 5, Issue 26

Distribution: 2,500

#### A Weekly FAX from the Center for Substance Abuse Research

University of Maryland at College Park

## Injecting Drug Use Second Most Frequently Reported Risk Behavior for HIV Infection

Data from the Centers for Disease Control and Prevention (CDC) show that injecting drug use (IDU) is the second most frequently reported risk behavior for HIV infection. Of the 506,538 adolescent and adult AIDS cases reported to the CDC by December 31, 1995, over one-third (36%) were associated with injecting drug use. IDU-related AIDS cases include persons who are injecting drug users (defined as any person who injected drugs at least once after 1977) as well as those who are heterosexual partners of IDUs. The highest rates of IDU-associated AIDS cases continue to occur in the Northeast; 44% of the cases reported in 1995 were from this region.

## Number of Cumulative AIDS Cases Reported as of December 31, 1995, U. S. Adults/Adolescents Aged 13 and Older, by Mode of Exposure

Mode of Exposure	<u>Number</u>	Percent
Men Having Sex with Men	259,672	51%
Injecting Drug Use		
Injecting Drug Users	161,891	$\frac{32\%}{4\%}$ 36%
Heterosexual Partners of IDUs	18,710	4% }3070
Heterosexual Contact	21,328	4%
Hemophilia/Coagulation Disorder	4,107	1%
Other/Undetermined 1	40,830	8%
Total	506,538	100%

<sup>&</sup>lt;sup>1</sup>Includes recipients of blood transfusions, blood components, or tissue and workers exposed to HIV-infected blood, body fluids or concentrated virus in health care, laboratory, or household settings.

SOURCE: Adapted by CESAR from data from the Centers for Disease Control and Prevention, HIV/AIDS Surveillance Report, Volume 7, Number 2 and Centers for Disease Control and Prevention, AIDS Associated with Injecting-Drug Use--United States, 1995, Morbidity and Mortality Weekly Report, May 17, 1996, pp. 392-398.

#### HIV/AIDS INFORMATION AVAILABLE FROM CESAR'S HOME PAGE

CESAR's electronic bulletin board, the CESAR BOARD, contains HIV/AIDS related information, including bibliographies, statistics, and other resources. Visit the AIDS conference on the CESAR BOARD via CESAR's WWW home page:

http://www.bsos.umd.edu/cesar/cesar.html

CESAR FAX may be copied without permission. Please cite CESAR as the source. •• 301-403-8329 (voice) •• 301-403-8342 (fax) •• CESAR@cesar.umd.edu (e-mail) ••

July 15, 1996 Vol. 5, Issue 27

Distribution: 2,500

## A Weekly FAX from the Center for Substance Abuse Research

University of Maryland at College Park

## Experiment Shows Youth Who Participate in Big Brothers/Big Sisters Program Less Likely to Initiate Drug and Alcohol Use

A study of applicants to eight Big Brothers/Big Sisters (BB/BS) programs across the U.S. found that BB/BS participants were significantly less likely than nonparticipants to start using drugs and alcohol during the study period. BB/BS programs create one-to-one relationships between adult volunteers and youth living in single-parent households. Of the 959 10- to 16-year olds who applied to BB/BS programs in 1992 and 1993, half were randomly assigned to a treatment group for which BB/BS matches were made or attempted. The other half were assigned to BB/BS waiting lists for the period of the study. After 18 months the two groups were compared. Overall, BB/BS participants were 46% less likely to start using drugs and 27% less likely to start using alcohol during the study period. The impact was even greater among minority participants--male and female minority participants were approximately 70% less likely to initiate drug use while female minority participants were 54% less likely to initiate alcohol use. The use of random assignment in this study adds considerable scientific validity to these findings.

#### Likelihood of Initiating Drug or Alcohol Use for Youth Participating in BB/BS, Compared with Control Group of Youth Not Participating in BB/BS

(N=487 Participants and 472 Nonparticipants)

	• • • • • • • • • • • • • • • • • • • •			
	Drug Use	Alcohol Use		
Overall	-46%**	-27%*		
Gender				
Male	-55%**	-19%		
Female	-27%	-39%		
Race/Gender				
Minority Male	-68%**	-11%		
Minority Female	-73%*	-54%*		
White Male	-33%	-35%		
White Female	50%	-8%		

<sup>\*\*</sup>Significant at the .05 level.

SOURCE: Adapted by CESAR from data from Joseph P. Tierney, Jean B. Grossman, and Nancy L. Resch, *Making A Difference: An Impact Study of Big Brothers/Big Sisters* (Philadelphia, PA: Public/Private Ventures, November 1995). For more information, contact Public/Private Ventures at 215-557-4400.

#### DRUG STRATEGIES RELEASES GUIDE TO SCHOOL DRUG PREVENTION PROGRAMS

Making the Grade, published by Drug Strategies, assesses key prevention elements of 47 nationally available school drug education programs so that consumers can judge for themselves which programs will effectively reduce alcohol, drug and tobacco use among youth in their community. For more information, contact Drug Strategies at 202-663-6090 or 202-663-6110 (fax).

<sup>\*</sup>Significant at the .10 level.

Distribution: 2,500

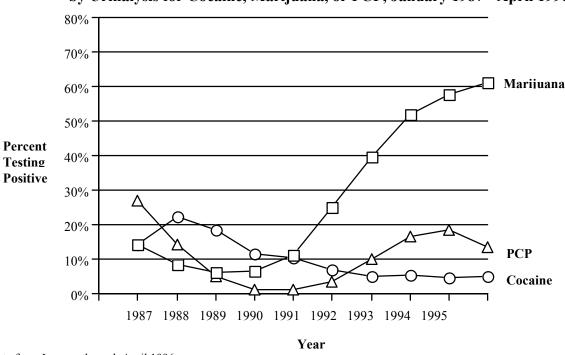
#### A Weekly FAX from the Center for Substance Abuse Research

University of Maryland at College Park

#### 60% of D.C. Juvenile Arrestees Test Positive for Marijuana Use

Data from the D.C. Pretrial Services Agency for the first four months of 1996 suggest that marijuana positives among juvenile arrestees may reach record highs in 1996. During the late 1980s approximately 7% of all juvenile arrestees in the District tested positive for marijuana. Since then this rate has risen dramatically, reaching 61% during the first four months of 1996. Rates of PCP and cocaine positives among juvenile arrestees remain relatively low (13% and 5%, respectively, for the first four months of 1996). For more information, contact Jay Carver at D.C. Pretrial Services Agency, 202-727-2911.

#### Percentage of Washington, D.C. Juvenile Arrestees Testing Positive by Urinalysis for Cocaine, Marijuana, or PCP, January 1987 - April 1996



\*Data from January through April 1996.

SOURCE: Adapted by CESAR from data from the District of Columbia Pretrial Services Agency.

#### D.C. PRETRIAL TEST RESULTS AVAILABLE ON THE CESAR BOARD

Adult and juvenile D.C. pretrial test statistics are available in the Criminal Justice conference of CESAR's electronic bulletin board. CESAR BOARD is accessible, 24 hours a day, via:

- · Modem: 301-403-8343 or 1-800-84-CESAR (for Maryland callers only)
- · World Wide Web: http://www.bsos.umd.edu/cesar/cesar.html
- · Internet: inform.umd.edu (select Educational Resources, Colleges, BSOS, Departments, CESAR)

CESAR FAX is supported by a grant from the Governor's Office of Crime Control & Prevention. CESAR FAX may be copied without permission. Please cite CESAR as the source.

" 301-403-8329 (voice) " 301-403-8342 (fax) " CESAR@cesar.umd.edu (e-mail) "

July 29, 1996 Vol. 5, Issue 29

Distribution: 2,500

#### A Weekly FAX from the Center for Substance Abuse Research

University of Maryland at College Park

## New Study Finds Substance Abuse/Dependence Most Common Psychiatric Disorder Among Female Detainees

A recently released study used the Diagnostic Interview Schedule to obtain prevalence estimates for psychiatric disorders among a randomly selected sample of female pretrial detainees in Chicago. Drug abuse or dependence (mainly heroin and cocaine) was the most prevalent disorder, regardless of race, education, or age of the detainee. Over one-half met the criteria for drug abuse/dependence within 6 months of the interview. According to the authors, "psychiatry and the criminal justice system must allocate resources and design programs to reach women who are diverted at arrest, who need treatment while in jail, and who need liaison with community programs after they are released" (p. 511).

#### Prevalence of Psychiatric Disorders in Past 6 Months Among Female Detainees in Chicago, 1991-1993

(N=1,272)

Disorder	Percent	
Drug Abuse/Dependence	52.4%	
Alcohol Abuse/Dependence	23.9	
Post-traumatic Stress Disorder	22.3	
Severe Disorders*	15.0	
Antisocial Personality Disorder	13.7	
Dysthymia (Chronic Depression)	6.5	
Generalized Anxiety Disorder	2.2	
Panic Disorder	1.4	
Any Psychiatric Disorder	70.3	

<sup>\*</sup>Severe disorders include schizophrenia, manic episodes, and major depressive episodes.

SOURCE: Adapted by CESAR from data from Linda A. Teplin, Karen M. Abram, and Gary M. McClelland, *Prevalence of Psychiatric Disorders Among Incarcerated Women*. Archives of General Psychiatry, 1996, 53:505-512. For more information, contact Linda Teplin at 312-503-3500.

#### OJJDP TO AWARD \$4 MILLION TO JUVENILE MENTORING PROGRAMS

The federal Office of Juvenile Justice and Delinquency Prevention (OJJDP) is accepting applications for its Juvenile Mentoring Program (JUMP), which has \$4 million to support one-on-one programs for youth at risk. Applications are due September 20, 1996. For more information, contact Travis Cain or Cora Roy at 202-307-5914.

CESAR FAX is supported by a grant from the Governor's Office of Crime Control & Prevention. CESAR FAX may be copied without permission. Please cite CESAR as the source. 
"301-403-8329 (voice) "301-403-8342 (fax) "CESAR@cesar.umd.edu (e-mail) "

August 5, 1996 Vol. 5, Issue 30

Distribution: 2,500

#### A Weekly FAX from the Center for Substance Abuse Research

University of Maryland at College Park

#### ONDCP Releases Spring 1996 National Pulse Check

The *Pulse Check* is a series of qualitative interviews with ethnographers, treatment professionals, and law enforcement officers designed to provide a timely glimpse of the drug scene in specific areas across the country. The most recent *Pulse Check* presents findings from interviews conducted in April 1996. Among the findings were the following:

- "Heavy **cocaine** and **crack** use is becoming more concentrated in a core of older, regular users" (p. 10). Sources in Texas, California, Colorado, and Florida reported that cocaine users are older, established drug users, and in Los Angeles, cocaine and crack users were described as "an aging population." Baltimore is the only city that had a continuous rise in new users.
- One indicator of increased **marijuana** availability mentioned by several sources may be the appearance of a "wide variety of cigarette rolling papers marketed in convenience and video stores" (p. 12). Sources in San Francisco and Washington, D.C. noted the reappearance of bongs and water pipe paraphernalia.
- While prices of **heroin** have remained stable in other major cities, one Baltimore ethnographer reported that prices have dropped significantly since the last Pulse Check. According to the source, "it is hard to imagine prices falling any lower, and there is no size or purity difference between a \$6 and a \$10 capsule--just the time of day the sale is made" (p. 8).
- Treatment providers across the nation reported that more heroin users are **injecting** than inhaling. Last winter providers reported a 50/50 split between the two modes of use. In this series of interviews, providers reported 75% of treatment clients are injecting. This shift may indicate that "inhalation is a transition phase that changes to injection when addiction is established" (p. 9).
- Sources in Colorado and Maryland reported that there is a growing market for **methadone**, a synthetic narcotic used to treat heroin addiction. In Baltimore, "people are using it for habit management when their habit is out of control--not as the drug of choice" (p. 7).

SOURCE: Adapted by CESAR from data from the Office of National Drug Control Policy (ONDCP), *Pulse Check: National Trends in Drug Abuse*, Spring 1996. To receive a complimentary copy, contact the ONDCP Drugs and Crime Clearinghouse at 800-666-3332.

#### \$65.4 MILLION AVAILABLE IN "HEALTHCARE FOR THE HOMELESS" GRANTS

The federal Health Resources and Services Administration (HRSA) is accepting applications for 1997 funds under a program to provide primary health care and substance abuse services to the homeless. For more information, contact Jean Hochran, Chief, Health Care for the Homeless Grants, 301-594-4430.

August 12, 1996 Vol. 5, Issue 31

Distribution: 2,500

#### A Weekly FAX from the Center for Substance Abuse Research

University of Maryland at College Park

## New 1995 Annual Drug Use Forecasting Results: Cocaine Positives Down, Marijuana Positives Up Among Adult Male Arrestees

According to the 1995 Annual Drug Use Forecasting (DUF) Report, released last week by the National Institute of Justice, cocaine use has declined among adult male arrestees while marijuana use continues to increase. Seventeen of the 23 national DUF sites reported lower rates of cocaine positives in 1995 than in 1994. In contrast, 17 sites reported higher marijuana rates over the same time period. The largest increases in marijuana positives were reported among adult male arrestees 15 to 20 years old. Marijuana use among juvenile male arrestees has been increasing dramatically for several years.

## Percentage of Adult Male Booked Arrestees Testing Positive for Cocaine or Marijuana, by DUF Site, 1995

DUF Site	Percent Positive Cocaine	Change From 1994	Percent Positive Marijuana	Change From 1994
Atlanta	57%	-	32%	+
Birmingham	49	-	36	+
Chicago	51	-	41	+
Cleveland	42	_	29	+
Dallas	31	-	37	+
Denver	44	+	33	-
Detroit	30	-	42	+
Ft. Lauderdale	39	_	33	+
Houston	40	+	29	+
Indianapolis	39	-	38	-
Los Angeles	44	_	23	+
Manhattan	68	=	28	+
Miami	42	_	29	+
New Orleans	47	=	32	+
Omaha	19	_	42	_
Philadelphia	51	_	34	+
Phoenix	27	-	29	=
Portland	30	_	29	+
St. Louis	51	+	39	+
San Antonio	24	-	34	+
San Diego	28	_	35	_
San Jose	18	_	27	_
Washington, D.C.	35	_	32	+

NOTE: The cocaine and marijuana percentages do not total 100% at each site because more than one drug may be present in a specimen. The drugs tested for are cocaine, opiates, marijuana, PCP, methadone, benzodiazepines, methaqualone, propozyphene, barbiturates, and amphetamines.

SOURCE: Adapted by CESAR from data from the "1995 Annual Report on Adult and Juvenile Arrestees," Drug Use Forecasting (DUF), National Institute of Justice (NIJ). To receive a copy of this report, please contact NCJRS at 800-851-3420 or 301-251-5500.

Distribution: 2,500

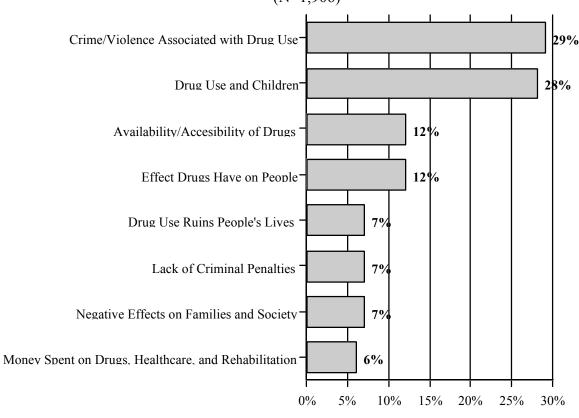
## A Weekly FAX from the Center for Substance Abuse Research

University of Maryland at College Park

### U.S. Residents' Greatest Concern About Drug Use: Crime/Violence and Impact on Children

The Office of National Drug Control Policy (ONDCP) recently commissioned a poll of U.S. residents' views of the country's drug problem. Ninety-five percent of the over 2,000 U.S. household residents surveyed stated that reducing drug use was extremely important in terms of where tax dollars should be spent. Among these persons, the two most important concerns about drug use were the crime and violence associated with drug use and the impact of drug use on children. Similar results were found among Maryland residents polled in the spring of 1995 (see CESAR FAX, Volume 4, Issue 35).

# U.S. Household Residents' Concerns About Drug Use (Among Those Who Say Reducing Drugs is Extremely Important) (N=1,906)



NOTE: Only those concerns which were cited by more than 5% of those polled are shown. The percentages total more than 100 because of multiple responses.

SOURCE: Adapted by CESAR from data from *Consult with America: A Look at How Americans View the Country's Drug Problem*, prepared by The Gallup Organization for the Office of National Drug Control Policy, March 1996. For more information, contact The Gallup Organization at 301-309-9439.

CESAR FAX is supported by a grant from the Governor's Office of Crime Control & Prevention. CESAR FAX may be copied without permission. Please cite CESAR as the source. 
•• 301-403-8329 (voice) •• 301-403-8342 (fax) •• CESAR@cesar.umd.edu (e-mail) ••

August 26, 1996 Vol. 5, Issue 33

Distribution: 2,550

#### A Weekly FAX from the Center for Substance Abuse Research

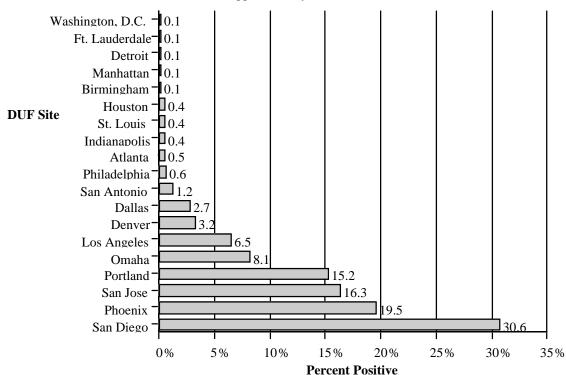
University of Maryland at College Park

#### Arrestee Methamphetamine Use Concentrated in West Coast DUF Sites

According to the 1995 Drug Use Forecasting (DUF) Annual Report, methamphetamine use among arrestees varies greatly by region of the country, with the highest drug positive rates found at western DUF sites (see figure). However, "sites such as Denver, Omaha, and St. Louis could experience significant increases if current trends continue" (p. 13). In 1995, methamphetamine rivaled or surpassed use of cocaine and marijuana at four West Coast sites (Phoenix, Portland, San Diego, and San Jose). One possible explanation for these findings is that many of these sites are close to Mexico, thought to be a major source of methamphetamine.

## Percentage of Adult Arrestees Testing Positive by Urinalysis for Methamphetamine, by DUF Site, 1995\*

(N=approximately 1,700 arrestees at each site)



<sup>\*</sup>Four of the 23 DUF sites (Chicago, Cleveland, Miami, and New Orleans) had no adults test positive for methamphetamine in 1995 and are not shown in the table.

SOURCE: Adapted by CESAR from data from the "1995 Annual Report on Adult and Juvenile Arrestees," Drug Use Forecasting, National Institute of Justice. To obtain a copy of this report, please contact NCJRS at 800-851-3420 or 301-251-5500.

#### WANT TO LEARN MORE ABOUT METHAMPHETAMINE?

CESAR's electronic bulletin board, the CESAR BOARD, has information on both methamphetamine and amphetamine (including descriptions of the drugs and the effects of use) under the Metnet Drug Information Database and the Drug Information Conference. The CESAR BOARD can be accessed via modem (301-403-8343 or 1-800-84-CESAR for callers) or World Wide Web (www.bsos.umd.edu/cesar/cesar.html).

CESAR FAX is supported by a grant from the Governor's Office of Crime Control & Prevention. CESAR FAX may be copied without permission. Please cite CESAR as the source. "301-403-8329 (voice) "301-403-8342 (fax) "CESAR@cesar.umd.edu (e-mail) "

Distribution: 2,550

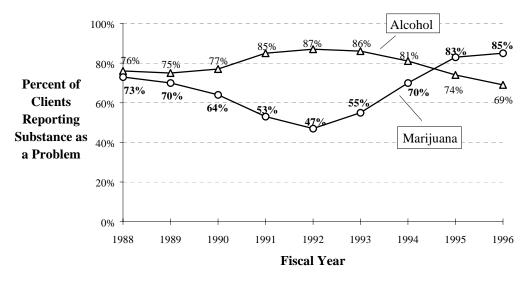
#### A Weekly FAX from the Center for Substance Abuse Research

University of Maryland at College Park

## Marijuana Replaces Alcohol as the Most Frequently Cited Substance of Abuse Among Juveniles Entering Maryland Treatment Programs

Data from the Substance Abuse Management Information System (SAMIS) show that marijuana is the most frequently mentioned substance of abuse among juveniles entering Maryland treatment programs. During the first 9 months of fiscal year 1996, 85% of the juvenile treatment clients reported marijuana as an abused substance while only 69% reported alcohol. Marijuana mentions have been increasing steadily among juveniles since 1992, when they reached a low of 47%.

#### Percentage of Maryland Juvenile Treatment Admissions Reporting Alcohol and Marijuana as a Substance of Abuse, Fiscal Year 1988 to 1996\*



\*FY 1996 data are for the first 9 months of FY 1996. Percentages add to more 100 because each client may report up to 3 substances of abuse at the time of admission to a treatment facility.

SOURCE: Adapted by CESAR from data from the Substance Abuse Management Information System (SAMIS), Maryland Alcohol and Drug Abuse Administration (ADAA). For more information, contact Vickie Kaneko of ADAA at (410) 767-6890.

#### \$20 MILLION AVAILABLE FOR "SMOKELESS STATES" GRANTS

The Robert Wood Johnson Foundation has \$20 million in grants for the development and implementation of comprehensive statewide tobacco control programs in the areas of education, treatment, and policy initiatives. Only one grant application will be accepted from each state. For more information, contact Dr. Thomas Houston or Kathleen Harty at 312-464-4903.

Applications are due September 30, 1996.

CESAR FAX is supported by a grant from the Governor's Office of Crime Control & Prevention. CESAR FAX may be copied without permission. Please cite CESAR as the source. •• 301-403-8329 (voice) •• 301-403-8342 (fax) •• CESAR@cesar.umd.edu (e-mail) ••

September 9, 1996 Vol. 5, Issue 35

Distribution: 2,550

#### A Weekly FAX from the Center for Substance Abuse Research

University of Maryland at College Park

## 1995 DUF Annual Report Includes Findings About Role of Drugs in the Commission of Crimes

Since 1987 the National Institute of Justice's (NIJ) Drug Use Forecasting (DUF) program has been collecting data on drug use among arrestees through anonymous self-report and urinalysis. In the second quarter of 1995, the DUF interview instrument was revised to collect additional information about the role of drugs in the commission of crimes, history of prior arrest, and drug-related emergency room admissions. "The expansion of the DUF interview to include a broader range of questions reflects NIJ's belief that DUF offers criminal justice researchers a rare opportunity to examine a number of important drug- and crime-related issues within the context of an arrestee interview" (p. 9). Among the findings from these new questions for the last two quarters of 1995:

- Approximately one-third of both male and female arrestees indicated that they were under the influence of drugs or alcohol at the time of the alleged offense. The substance most frequently mentioned was alcohol, followed by cocaine.
- Forty percent of the male and 34% of the female arrestees reported that they had been arrested at least once during the 12 months prior to the interview (excluding current arrest). Approximately 15% of male and female arrestees had two or more arrests in the past 12 months.
- In the 12 months prior to the interview, 8% of the male and 13% of the female arrestees indicated that they had sought care at an emergency room for a drug-related problem.

Each of these new questions was included in the interview on a tentative basis. After a full year of data have been collected, NIJ will evaluate the usefulness of each question. Future NIJ reports will present complete analyses of these data. To obtain a copy of the 1995 DUF Annual Report, please contact the National Criminal Justice Reference Service (NCJRS) at 800-851-3420 or 301-251-5500.

SOURCE: Adapted by CESAR from data from the "1995 Annual Report on Adult and Juvenile Arrestees," Drug Use Forecasting (DUF), National Institute of Justice (NIJ).

#### CDC TO OFFER \$17 MILLION IN FY97 HIV PREVENTION GRANTS

The Centers for Disease Control and Prevention (CDC) is expected to offer \$17 million in HIV prevention grants to community-based organizations that serve minority and high-risk populations. To obtain an application kit, call 404-332-4561 and refer to announcement number 704. Applications will be due October 15, 1996. For other information about the CDC Community-based HIV Prevention Projects, contact Gary West of the National Center for HIV, STD, and TB Prevention at 404-639-0902.

**September 16, 1996 Vol. 5, Issue 36** 

Distribution: 2,550

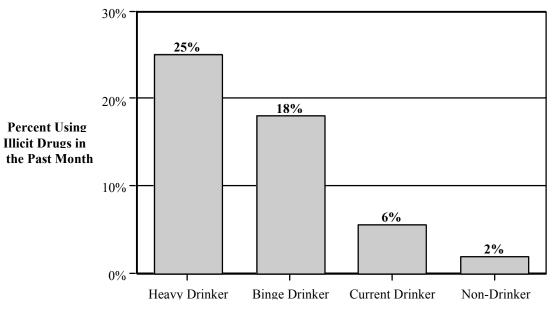
### A Weekly FAX from the Center for Substance Abuse Research

University of Maryland at College Park

#### Level of Alcohol Use Strongly Associated with Use of Illicit Drugs

The National Household Survey on Drug Abuse (NHSDA), an annual survey conducted by the Substance Abuse and Mental Health Services Administration (SAMHSA), provides estimates of the prevalence of use of illicit drugs, alcohol, and tobacco among U.S. household residents aged 12 and older. Recently released data from the 1995 survey show that the level of alcohol use among U.S. householders was strongly associated with illicit drug use. Twenty-five percent of heavy drinkers and 18% of binge drinkers reported using an illicit drug (primarily marijuana) at least once in the month prior to the survey. Current drinkers and non-drinkers reported much lower rates of illicit drug use (6% and 2% respectively).

## Percentage of U.S. Household Residents (Aged 12 and Over) Reporting Past Month Use of Illicit Drugs, by Level of Alcohol Use, 1995\*



Level of Alcohol Use

SOURCE: Adapted by CESAR from data from the Substance Abuse and Mental Health Services Administration, Office of Applied Studies, "Preliminary Estimates from the 1995 National Household Survey on Drug Abuse," Advance Report Number 18, August 1996. To obtain a copy of the Advance Report, contact the National Clearinghouse for Alcohol and Drug Information (NCADI) at 301-468-2600 or 800-729-6686.

<sup>\*</sup>Heavy Drinker: Five or more drinks on the same occasion on at least five different days in the past month. Binge Drinker: Five or more drinks on the same occasion at least once in the past month (excludes heavy drinkers). Current Drinker: At least one drink in the past month (excludes heavy and binge drinkers). Illicit Drug Use: Use at least once in the past month of marijuana or hashish, cocaine (including crack), inhalants, hallucinogens (including PCP and LSD), heroin, or any prescription-type psychotherapeutic used nonmedically.

**Vol. 5, Issue 37** 

Distribution: 2,550



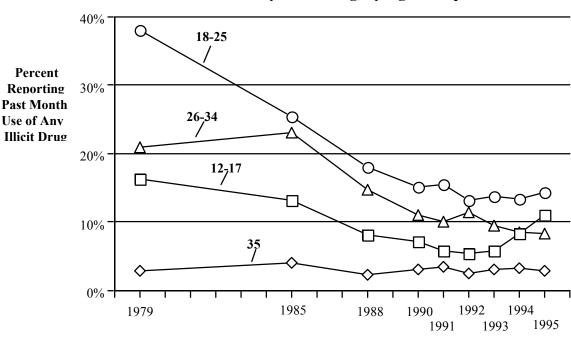
## A Weekly FAX from the Center for Substance Abuse Research

University o f Maryland College Park

#### Current Illicit Drug Use on the Rise Among Youth

According to the National Household Survey on Drug Abuse (NHSDA), current use of illicit drugs among U.S. youth (aged 12 to 17) has been on the rise since 1992. Since reaching a low of 5% in 1992, the reported rate of past month drug use (primarily marijuana) among youth has increased each year, most recently reaching 11% in 1995. Current use of illicit drugs among other age groups remained steady during this period. While this recent increase in drug use among youth is cause for concern, it is noteworthy that current levels of drug use among all age groups are substantially lower than or equal to rates reported in 1979, the peak year for illicit drug use reported in the NHSDA.

#### Percentage of U.S. Household Residents Reporting Past Month Use of Any Illicit Drug, by Age Group 1979-1995\*



Year of Survey

SOURCE: Adapted by CESAR from data from the Substance Abuse and Mental Health Services Administration, Office of Applied Studies, "Preliminary Estimates from the 1995 National Household Survey on Drug Abuse," Advance Report Number 18, August 1996. To obtain a copy of the Advance Report, contact the National Clearinghouse for Alcohol and Drug Information (NCADI) at 301-468-2600 or 800-729-6686.

<sup>\*</sup>The survey is of residents of households, noninstitutional group quarters (e.g., shelters, rooming houses, dormitories), and civilians living on military bases. Any illicit drug indicates use at least once of marijuana or hashish, cocaine (including crack), inhalants, hallucinogens (including PCP and LSD), heroin, or any prescription-type psychotherapeutic used nonmedically.

Distribution: 2,550

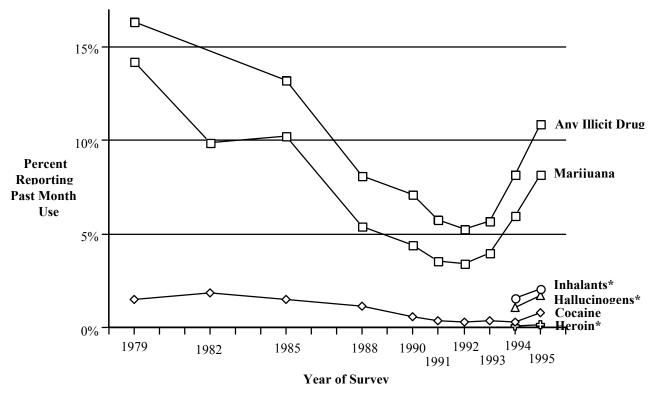
#### A Weekly FAX from the Center for Substance Abuse Research

University of Maryland at College Park

#### Rise in Drug Use Among Youth Fueled Primarily by Marijuana

Last week's issue of the CESAR FAX highlighted the rise in current illicit drug use among U.S. youth. Further analysis of data from the National Household Survey on Drug Abuse shows that this rise has been primarily fueled by marijuana use. Past month use of marijuana among youth aged 12 to 17 has risen from a low of 3% in 1992 to 8%--an estimated 1.8 million youth--in 1995. Current use of other illicit drugs has remained steady at 2% or below over this time period, although a statistically significant increase in cocaine and hallucinogen use occurred between 1994 and 1995.

## Percentage of U.S. Household Residents Age 12 to 17 Reporting Past Month Use of Illicit Drugs, by Type of Drug, 1979-1995



The survey is of residents of households, noninstitutional group quarters (e.g., shelters, rooming houses, dormitories), and civilians living on military bases. Any illicit drug indicates use at least once of marijuana or hashish, cocaine (including crack), inhalants, hallucinogens (including PCP and LSD), heroin, or any prescription-type psychotherapeutic used nonmedically.

SOURCE: Adapted by CESAR from data from the Substance Abuse and Mental Health Services Administration, Office of Applied Studies, "Preliminary Estimates from the 1995 National Household Survey on Drug Abuse," Advance Report Number 18, August 1996. To obtain a copy of the Advance Report, contact the National Clearinghouse for Alcohol and Drug Information (NCADI) at 301-468-2600 or 800-729-6686.

<sup>\*1979-1993</sup> data are based on adjusted estimates designed to be comparable to data obtained from a revised questionnaire implemented in 1994. Adjusted data are not available for inhalants, hallucinogens, and heroin.

October 7, 1996 Vol. 5, Issue 39

Distribution: 2,550

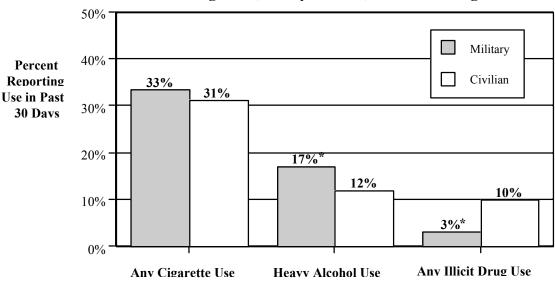
#### A Weekly FAX from the Center for Substance Abuse Research

University of Maryland at College Park

## Military Personnel Report Lower Rates of Illicit Drug Use, Higher Rates of Heavy Alcohol Use Than Civilians

According to a survey of health-related behaviors among military personnel, there are major differences in substance use between military personnel and civilians. The survey data were compared to data from the 1994 National Household Survey on Drug Abuse, which were standardized to match the demographic distribution of the military personnel. Military personnel were significantly more likely to report heavy alcohol use than civilians. This difference was greatest for men in the military aged 18 to 25, who were nearly 1.5 times more likely to report heavy alcohol use than civilians in the same age group. While military personnel were significantly less likely to use illicit drugs than civilians, marijuana was the most commonly used illicit drug among both groups.

## Percentage of Military Personnel and Civilians (Aged 18-55) Reporting Past Month Cigarette, Heavy Alcohol, and Illicit Drug Use'



Civilian data were standardized to the military data by sex, age, education, race/ethnicity, and marital status. Illicit drug use is defined as the nonmedical use of marijuana/hashish, PCP, LSD or other hallucinogens, cocaine, amphetamines or other stimulants, tranquilizers or other depressants, barbiturates or other sedatives, heroin or other opiates, analgesics or other narcotics, inhalants, designer drugs, and anabolic steroids.

SOURCE: Adapted by CESAR from data from Robert M. Bray et al., 1995 Department of Defense Survey of Health Related Behaviors Among Military Personnel, The Research Triangle Institute, February 1996. For more information, contact Robert M. Bray at 919-541-6000.

#### CESAR SEEKING FULL-TIME INTERVIEWER/EVALUATOR

Experienced interviewer/evaluator wanted to help evaluate a residential drug treatment program for women. Must have experience conducting in-person interviews with comparable population. Knowledge of SPSS and Lotus 123 preferred. Please fax resume and references to Ms. Midkiff at 301-403-8342. The University of Maryland is an AA/EOE.

<sup>\*</sup>Significantly different from the civilian estimate at the .05 significance level.

October 14, 1996 Vol. 5, Issue 40

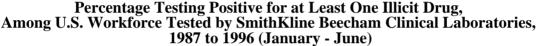
Distribution: 2,550

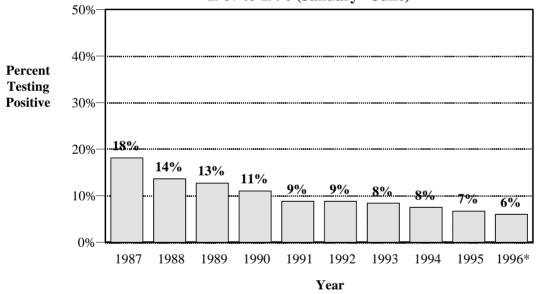
## A Weekly FAX from the Center for Substance Abuse Research

### University of Maryland at College Park

#### Drug Positives Continue to Decline Among Tested U.S. Workforce

Since 1987, SmithKline Beecham Clinical Laboratories has conducted drug tests on nearly 22 million urine samples from U.S. workers. Their most recent drug testing index shows that the percentage of positive drug tests in the workplace continues to decline. In the first six months of 1996, 6% of the tests were positive for at least one illicit drug, down from 18% in 1987. Marijuana continues to be the most widely detected drug (3.6% tested positive for marijuana in the first half of 1996) followed by cocaine (1.0%). Similar declines in self-reported use have been found among U.S. workers studied by the National Household Survey on Drug Abuse (see CESAR FAX, Volume 5, Issue 23).





<sup>\*</sup>January through June 1996.

SOURCE: Adapted by CESAR from data from SmithKline Beecham Drug Testing Index, SmithKline Beecham Clinical Laboratories, Collegeville, PA, October 1, 1996. For more information, contact Thomas Johnson at 610-454-6202 or 800-877-7478.

#### CESAR SEEKING FULL-TIME INTERVIEWER/EVALUATOR

Experienced interviewer/evaluator wanted to help evaluate a residential drug treatment program for women. Must have experience conducting in-person interviews with comparable population. Knowledge of SPSS and Lotus 123 preferred. Please fax resume and references to Ms. Midkiff at 301-403-8342. The University of Maryland is an AA/EOE.

Drugs tested for included marijuana, cocaine, opiates, amphetamines, PCP, benzodiazepines, and barbiturates. More than 2 million tests were conducted from January to June of 1996. Reasons for testing include preemployment, periodic, random, post-accident, for cause, and returned to duty.

October 21, 1996 Vol. 5, Issue 41 (Rev.)

Distribution: 2,550

### A Weekly FAX from the Center for Substance Abuse Research

### University of Maryland at College Park

#### Study Finds That Lowering Legal Blood Alcohol Limit Saves Lives

A recently released study has suggested that lowering state legal blood alcohol limits to 0.08% would result in 500 to 600 fewer fatal crashes per state each year. The study examined five states that had lowered their legal blood alcohol limit from 0.10% to 0.08% and five neighboring "control" states, which had retained the 0.10% legal limit. Of the five states that lowered their legal limit, four experienced a reduction relative to their control states in the proportion of crashes with a fatally injured driver whose blood alcohol was 0.08% or greater. Overall, the 0.08% law states experienced a 16% postlaw reduction in the proportion of crashes with a fatally injured driver whose blood alcohol was 0.08% or greater. All five .08% law states had administrative license revocation laws, which may have also affected the number of fatal crashes. Currently, only 14 states have lowered their legal blood alcohol limit to 0.08%.

#### Percent Change in the Proportion of Crashes with a Fatally Injured Driver Whose Blood Alcohol Was 0.08% or More, Before and After the Passage of 0.08% Legal Blood Alcohol Limits in Five States

0.08% Law States (Comparison States)	cent Change Relative to Comparison State
Utah (Idaho)	-22%
Oregon (Washington)	-18%
California (Texas)	-18%
Maine (Massachusetts)	-7%
Vermont (New Hampshire	e) 45%
Overall Law Effect	-16%

SOURCE: Adapted by CESAR from Ralph Hingson, Timothy Heeren, and Michael Winter, "Lowering State Legal Blood Alcohol Limits to 0.08%: The Effect on Fatal Motor Vehicle Crashes", *American Journal of Public Health*, September 1996, 86(9):1297-1299. For more information, contact Ralph Hingson of Boston University School of Public Health at 617-638-5160.

#### \$5.7 MILLION AVAILABLE FROM DOJ FOR DRUG COURTS

The Department of Justice has \$5.7 million in grants available for planning, implementing, or improving drug courts. Applications for all three types of grants are due December 2, 1996. For more information, contact Marilyn Roberts, Director, Drug Courts Program Office, at 202-616-5001.

October 28, 1996 Vol. 5, Issue 42

Distribution: 2,550

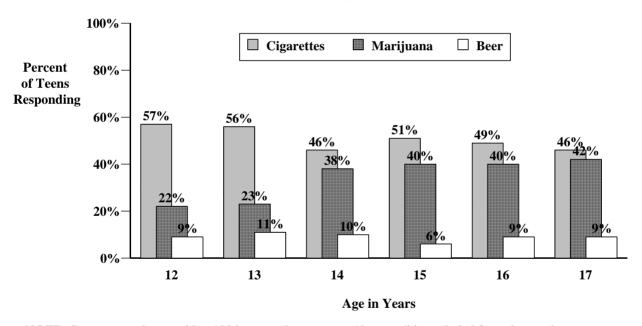
## A Weekly FAX from the Center for Substance Abuse Research

#### University of Maryland at College Park

#### Teens Report Cigarettes and Marijuana Easier to Buy Than Beer

According to the results of a recent national telephone survey, teens think cigarettes and marijuana are easier to buy than beer. One-half of all teens reported that cigarettes were the easiest to purchase and approximately one-third reported the same for marijuana. In addition, marijuana appears to be more accessible to older teens. Around 20% of teens aged 12 and 13 reported that marijuana was the easiest to purchase, compared to 40% of teens aged 14 to 17. In fact, by age 17, 68% of teens said that they could buy marijuana within a day.

## "Which Is Easiest for Someone Your Age to Buy: Cigarettes, Beer, or Marijuana?" (N=1,200)



NOTE: Percentages do not add to 100 because the response "the same" is excluded from the graph.

SOURCE: Adapted by CESAR from the National Survey of American Attitudes on Substance Abuse II: Teens and Their Parents, conducted by Luntz Research Companies for the National Center on Addiction and Substance Abuse at Columbia University (CASA), New York, NY, September 1996. For more information, contact Alyse Booth at 212-841-5200.

#### KAISER PERMANENTE OFFERING VIOLENCE PREVENTION GRANTS FOR D.C. AREA

Kaiser Permanente is currently accepting grant applications from community-based groups in the Washington, D.C. metropolitan area for programs which promote violence prevention among disadvantaged youth. To receive an application by mail, leave a name and mailing address on Kaiser's voice mail line, 301-816-6163. For other information, contact Barbara Henley at 301-816-6404. Application deadline: November 15, 1996.



November 4, 1996 Vol. 5, Issue 43

Distribution: 2,550

### A Weekly FAX from the Center for Substance Abuse Research

University of Maryland at College Park

#### New Report Describes Strategies to Reduce Workplace Substance Abuse

"Each year, substance abuse costs businesses an estimated \$100 billion in increased absenteeism, accidents, medical liability and health care costs" (p. 2), according to a new report by Drug Strategies. The report describes various strategies for addressing substance abuse problems among employees. For example, "employee benefits . . . constitute a major tool employers can use to reduce and manage employee substance abuse" (p. 4). A majority of businesses offer health insurance to their employees. While having insurance does not guarantee access to substance abuse treatment, many states require private insurance plans to provide some coverage for alcohol- and/or drug-related treatment. However, the report stresses that merely providing access to treatment is not enough. Employers should pursue a comprehensive drug-free workplace program that includes treatment as well as other methods of reducing substance abuse, including:

- Drug testing, which "works as both a deterrent and a means of early detection and referral for services" (p. 4).
- Employee Assistance Programs (EAPs), which can be crucial in identifying and providing intervention for employee substance abuse problems. "Good EAPs familiarize employees and supervisors with the warning signs of addiction and the resources available, facilitating both self-referral and managerial referral into assessment, treatment and follow-up services" (p. 4).
- Last-chance agreements, which "are offered after one or more warnings about drug- or alcohol-related job deficiencies, and require employees to enter rehabilitation and remain substance-free or face termination" (p. 5).

Additional information about establishing a comprehensive drug-free workplace program can be obtained from the National Drugs Don't Work Partnership at 703-706-0578, or the Center for Substance Abuse Prevention (CSAP) Workplace Hotline at 1-800-WORKPLACE.

SOURCE: Adapted by CESAR from *Investing in the Workplace: How Business and Labor Address Substance Abuse*, Drug Strategies, Washington, D.C., 1996. For more information, please contact Drug Strategies at 202-663-6090.

#### CESAR FAX BENEFITS FROM ABELL FOUNDATION GRANT

CESAR would like to thank the Abell Foundation for giving us a grant to purchase equipment that enables us to disseminate the fax directly from our office. CESAR FAX recipients will no longer receive a cover sheet (the recipient name is now listed at the very top of the fax) and should notice an improvement in the resolution of their fax. If you have any questions or comments about the new format, please contact CESAR at 301-403-8329.



November 11, 1996 Vol. 5, Issue 44

Distribution: 2,550

## A Weekly FAX from the Center for Substance Abuse Research

University of Maryland at College Park

### Voters in Arizona and California Approve Use of Marijuana for Medical Purposes

Proponents of the medical use of marijuana believe that people with certain illnesses may benefit from the physiological effects of marijuana use. Opponents of the medical use of marijuana argue that such persons can be effectively and legally treated with FDA-approved medications which produce the desired effects (e.g. synthetic THC, anti-nausea medications). Whether or not marijuana use is in fact effective for treating certain disorders, voters in Arizona and California passed propositions allowing the physician recommended use of illegal substances (Arizona) and marijuana (California). Below are summaries of the propositions approved in last Tuesday's election.

#### Arizona Proposition 200: Laws on Controlled Substances Yes: 65%

Requiring persons on drugs committing violent crimes to serve entire sentence; Providing parole/probation and treatment as alternative to incarceration for persons convicted only of personal possession of controlled substance on first two offenses;

Allowing doctors to prescribe otherwise illegal substances for certain patients; Creating drug-related fund and commission.

### <u>California</u> <u>Proposition 215: Medical Use of Marijuana</u> <u>Yes: 56%</u>

Exempts from criminal laws patients and defined caregivers who possess or cultivate marijuana for medical treatment recommended by a physician; Provides physicians who recommend use shall not be punished.

SOURCE: Adapted by CESAR from Project Vote Smart (n.d./1996). <u>Vote Smart Web</u> [WWW document]. URL http://www.vote-smart.org/

#### ACCESS SUBSTANCE ABUSE INFORMATION ON CESAR'S WWW HOME PAGE

CESAR's home page provides access to a variety of Maryland and national sources of substance abuse information through CESAR's electronic bulletin board, the CESAR BOARD. Visit our home page today at <a href="https://www.bsos.umd.edu/cesar/cesar.html">www.bsos.umd.edu/cesar/cesar.html</a>

The CESAR BOARD is also accessible via modem at 301-403-8343 or 800-84-CESAR (Maryland callers only).

November 18, 1996 Vol. 5, Issue 45

Distribution: 2,550

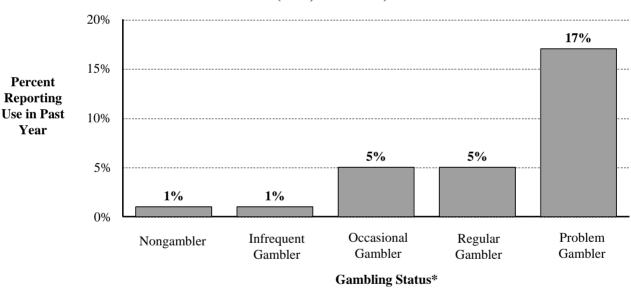
## A Weekly FAX from the Center for Substance Abuse Research

University of Maryland at College Park

#### Texas Study Finds High Rates of Illicit Drug Use Among Problem Gamblers

A study of gambling among Texas residents has found a high rate of illicit drug use among problem gamblers. Between March and August, 1995, over 7,000 adults residing in Texas households completed a computer-assisted telephone survey that asked questions about gambling as well as substance use. Problem gamblers were much more likely to report using illicit drugs within the past year than persons who had gambled once a week or less within the past year. Marijuana was the drug most frequently mentioned by drug-using problem gamblers.

#### Percentage of Texas Gamblers and Nongamblers Reporting Illicit Drug Use Within the Past Year (N=7,015 adults)



<sup>\*</sup>Nongambler: has never gambled; Infrequent Gambler: has gambled at least once in lifetime but not in past year; Occasional Gambler: has gambled at least once in the past year, but not weekly; Regular Gambler: has gambled at least once a week in the past year; Problem Gambler: as determined by a diagnosis as a problem or pathological gambler by the South Oaks Gambling Screen (SOGS).

SOURCE: Adapted by CESAR from data from Texas Commission on Alcohol and Drug Abuse, Gambling in Texas: 1995 Surveys of Adult and Adolescent Gambling Behavior, Austin, Texas, August 1996. For more information, contact the Texas Commission on Alcohol and Drug Abuse at 512-349-6600.

#### SEARCH THE CESAR BOARD FOR YOUR SPECIFIC DRUG INFORMATION NEEDS

It's even easier to get the substance abuse information you need now that the CESAR BOARD is searchable. Search for articles and information relating to your specific needs on the search engine located on our homepage:

www.bsos.umd.edu/cesar/cesar.html

November 25, 1996 Vol. 5, Issue 46

Distribution: 2,570

## A Weekly FAX from the Center for Substance Abuse Research

### University of Maryland at College Park

#### CEWG Reports on Status of Substance Use in U.S.

The report of the 40th meeting of the Community Epidemiology Work Group (CEWG), held this past June in New York City, has just been released by the National Institute on Drug Abuse (NIDA). Following are some of the conclusions drawn from this meeting:

- "Crack cocaine maintains its dominance. However, most indicator data now support field reports that the crack epidemic may be stabilizing, but at high levels" (p. 3).
- "The growing cohort of younger recent [heroin] initiates face the threat of decreased heroin purity and increased tolerance: in Atlanta, some have begun shifting from intranasal use to injection" (p. 4).
- "The adverse effects of marijuana use continue to increase, especially among young males, as evidenced by elevated ED [emergency department], treatment, and law enforcement figures. . . Field reports corroborate the wide and often public use of the drug, often in 'blunt' form, across the country" (p. 6).
- "Methamphetamine mortality, ED, treatment, and criminal justice figures remain highest in the West, where all indicators have continued their upward trend . . . Figures remain low in the East" (p. 7).
- "Depressant users tend to fall into two distinct groups: adolescents and young adults who use flunitrazepam (Rohypnol), gamma hydroxybutrate (GHB), and ketamine ('Special K'), often at nightclubs or other social gatherings; and whites over 30 who abuse pharmaceutical depressants, including diazepam, clonozepam (Klonopin), and alprazolam (Xanax)" (p. 8).

The CEWG is a network of drug abuse researchers and practitioners from major cities in the United States who meet twice a year to present and discuss qualitative and quantitative substance abuse research data. To obtain a copy of the report, contact the National Clearinghouse for Alcohol and Drug Information (NCADI) at 1-800-729-6686.

SOURCE: Adapted by CESAR from data from National Institute on Drug Abuse (NIDA), Community Epidemiology Work Group, "Epidemiologic Trends in Drug Abuse: Highlights and Executive Summary," June 1996.

**December 2, 1996 Vol. 5, Issue 47** 

Distribution: 2,570

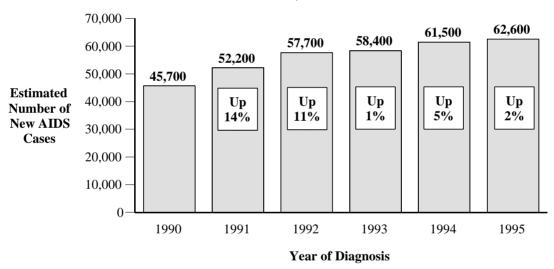
## A Weekly FAX from the Center for Substance Abuse Research

University of Maryland at College Park

#### Annual Growth Rate of U.S. AIDS Incidence Waning

According to data just released from the Centers for Disease Control and Prevention (CDC), the estimated number of AIDS cases diagnosed each year in the United States continues to increase at an extremely low rate. Since 1992, the annual national AIDS incidence has increased at a rate of 5% or less per year--a rate that is much lower than earlier years in the epidemic. According to the CDC, "the epidemic appears to be slowing overall, and hopefully, with sustained prevention efforts, AIDS incidence will continue to stabilize and eventually decline." For more information, contact the CDC National AIDS Clearinghouse at 800-458-5231.

#### Estimated AIDS Incidence and Rate of Growth from Prior Year, United States, 1990 - 1995\*



<sup>\*</sup>Estimates are adjusted for delays in the reporting of AIDS cases and anticipated redistribution of cases initially reported with no identified risk, but not for incomplete reporting of cases.

SOURCES: Adapted by CESAR from data from the Centers for Disease Control and Prevention, <u>HIV/AIDS</u>

<u>Surveillance Report</u>, 1996, 8 (1) and Centers for Disease Control and Prevention (October 25, 1996),

<u>CDC Fact Sheet</u> [WWW document], URL http://www.cdc.gov/pres1025.htm

#### HIV/AIDS INFORMATION AVAILABLE FROM CESAR'S HOME PAGE

CESAR's electronic bulletin board, the CESAR BOARD, contains Maryland and national HIV/AIDS related information, including bibliographies, statistics, and other resources. Visit the AIDS conference on the CESAR BOARD via CESAR's WWW home page:

www.bsos.umd.edu/cesar/cesar.html

**December 9, 1996 Vol. 5, Issue 48** 

Distribution: 2,570

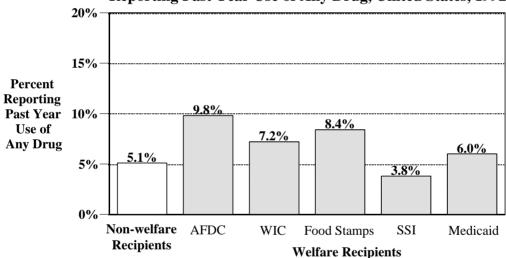
### A Weekly FAX from the Center for Substance Abuse Research

## University of Maryland at College Park

#### Are Welfare Recipients More Likely to Use Alcohol and Other Drugs?

A recently published report concluded that rates of alcohol and drug use and dependence among welfare recipients are comparable to rates among persons who do not receive welfare benefits (see figure below). However, it should be noted that these estimates are based solely on self-reported data obtained from in-person interviews and could be misleading if welfare recipients are less likely than others to admit to substance use and symptoms of dependence. Research utilizing both self-report and urinalysis or hair analysis results has found high rates of underreporting among disadvantaged populations. To accurately assess the level of substance use and dependence among the welfare population, researchers need to use biological-based measures of use in addition to self-reports.

#### Percentage of Welfare and Non-welfare Recipients Reporting Past Year Use of Any Drug, United States, 1992



For example, see Philip W. Appel, "Substance Abuse among Adults in Transient Housing in New York State: Validation of Self-Report by Use of Hair Analysis,", New York State Office of Alcoholism and Substance Abuse Services and Research Institute on Addictions, March 1995 and Sonia Alemagno et al., "Assessing Substance Abuse Treatment Needs among the Homeless: A Telephone-Based Interactive Voice Response System," American Journal of Public Health, 1996, 86 (11): 1626-1628.

SOURCES: Adapted by CESAR from data from Bridget Grant and Deborah Dawson, "Alcohol and Drug Use, Abuse, and Dependence among Welfare Recipients," American Journal of Public Health, 1996, 86 (10):1450-1454. For more information, contact the National Institute on Alcohol Abuse and Alcoholism at 301-443-3860.

#### UPS FOUNDATION OFFERS GRANTS TO HELP HOMELESS SUBSTANCE ABUSERS

The United Parcel Service Foundation has a \$10 million annual budget to fund human services programs for the homeless, including substance abuse services. A two-page letter of inquiry is required to apply for a grant. For more information, contact the UPS Foundation at 404-828-6374.



December 16, 1996 Vol. 5, Issue 49

Distribution: 2,570

## A Weekly FAX from the Center for Substance Abuse Research

University of Maryland at College Park

## Assessing Substance Use Among the Homeless: Similar Results Obtained from Interactive Voice Response Telephone Interviews and In-Person Interviews

A recent study examined the feasibility of assessing the need for substance abuse treatment among the homeless by using cellular telephones and an interactive voice response (IVR) system. Interviews were conducted with homeless persons at eight sites (four emergency shelters, three meal sites, and one health care clinic) in Cleveland, Ohio. Outreach workers used cellular phones to call into a computerized interview system and then gave the phone to the respondent, who replied to each question by touch-tone. The respondent returned to the same site one week later and was reinterviewed by both the IVR system and an outreach worker. A hair sample was collected and analyzed to verify recent drug use. All of the IVR interview results were comparable to those of the in-person interviews (80 to 95% agreement rate), with a tendency for persons to disclose more drug use in the IVR interview. The authors conclude that the IVR system can be used as a low-cost method of screening difficult-to-reach populations to determine those needing additional assessment. For more information, contact Dr. Sonia Alemagno at 216-687-5244.

# Percent Agreement Between Self Reports of Drug Use Obtained from Interactive Voice Response Interviews and In-Person Interviews (n=157)

	Percent Agreement
Marijuana	81%
<b>Powdered Cocaine</b>	80%
Crack Cocaine	91%
Heroin/Opiates	95%

SOURCES: Adapted by CESAR from data from Sonia Alemagno et al., "Assessing Substance Abuse Treatment Needs among the Homeless: A Telephone-Based Interactive Voice Response System," American Journal of Public Health, 1996, 86 (11):1626-1628.

#### \$17 MILLION AVAILABLE FROM CDC FOR HIV/AIDS PREVENTION GRANTS

The Centers for Disease Control and Prevention (CDC) has \$17 million in grant funds for nonprofit community-based organizations serving populations at high risk of contracting HIV/AIDS. To receive an application form, call 404-332-4561. The application deadline is January 6, 1997.

December 23, 1996 Vol. 5, Issue 50

Distribution: 2,570

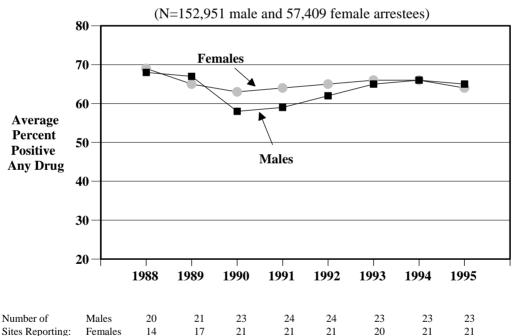
## A Weekly FAX from the Center for Substance Abuse Research

#### University of Maryland at College Park

#### DUF 24 Site Index Shows No End to High Levels of Recent Drug Use Among Arrestees

According to data from CESAR's DUF 24 Site Index<sup>□</sup>, the level of recent drug use among booked arrestees has remained relatively stable over the past seven years. Since consistent data collection began in 1988, the average percentage of arrestees testing positive for any drug has ranged from 58% to 68% among males and from 63% to 69% among females. These data illustrate the fact that drug use among the arrestee population does not correlate with the trends found among the U.S. household and student populations, which have shown declining drug use over much of this period.

#### DUF 24 Site Index: Average Percentage of Booked Adult Arrestees Testing Positive for Any Drug in DUF Sites, 1988 - 1995



The DUF 24 Site Index is an unweighted average of the percentage of arrestees testing positive for drugs at participating DUF sites.

SOURCES: Adapted by CESAR from data from the Drug Use Forecasting (DUF) Program, National Institute of Justice.

#### CESAR WISHES YOU A VERY HAPPY HOLIDAY SEASON!

This is the final issue of Volume V of the CESAR FAX. A complimentary indexed and bound copy of Volume V will be available by request in January. We will resume with Volume VI, Issue 1 on January 13, 1997. Thank you for your support during the past year!

CESAR FAX is supported by a grant from the Governor's Office of Crime Control & Prevention. CESAR FAX may be copied without permission. Please cite CESAR as the source.